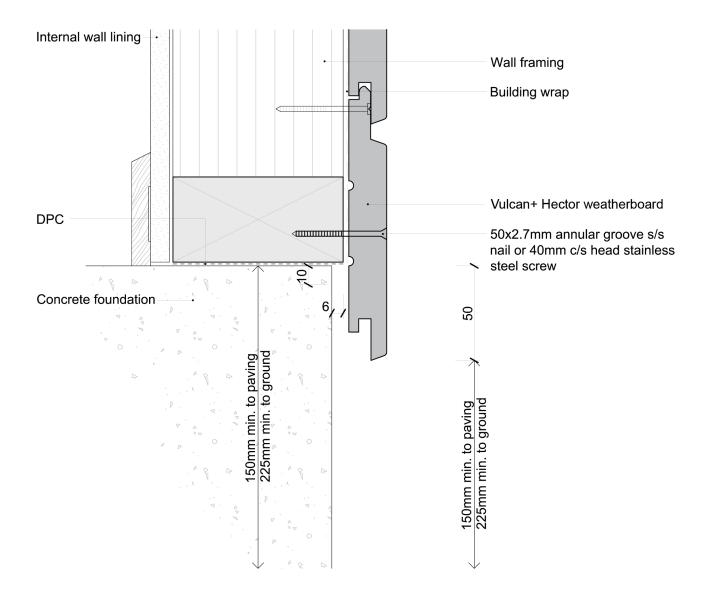
Vulcan+ Hector Horizontal Weatherboard Details Direct fix, flexible underlay

HH.D.F.01	Base Of Wall - Concrete Floor
HH.D.F.02	Base Of Wall - Timber Floor
HH.D.F.13	Packer Cavity Batten - Stained
HH.D.F.24	External 90° Corner - AW42 Moulding
HH.D.F.33	Internal 90° Corner - Flashing
HH.D.F.34	Internal 135° Corner - Flashing
HH.D.F.41	Enclosed Deck - Concrete Substrate
HH.D.F.42	Enclosed Deck - Timber Substrate
HH.D.F.43	Parapet Balustrade Cap Flashing
HH.D.F.51	Meter Box Head
HH.D.F.52	Meter Box Jamb
HH.D.F.53	Meter Box Sill
HH.D.F.54	Pipe Penetration
HH.D.F.55	Weatherboard Join
HH.D.F.57	Apron Flashing
HH.D.F.58	Roof Kick-out Flashing Cavity Detail
HH.D.F.61	Top Of Wall - Flat Soffit
HH.D.F.62	Top Of Wall - No Soffit
HH.D.F.63	Top Of Wall - Sloping Soffit
HH.D.F.71	Window Head
HH.D.F.72	Window Jamb
HH.D.F.73	Window Sill



- Weatherboards must be coated with at least one coat all sides prior to fixing.
- Fixing points must be pre-drilled minimum 1mm smaller than the fastener.
- 3. Cut ends and exposed timber must be sealed with an approved coating or end seal.



Vulcan+	Hector	weatl	าerb	oard
---------	--------	-------	------	------

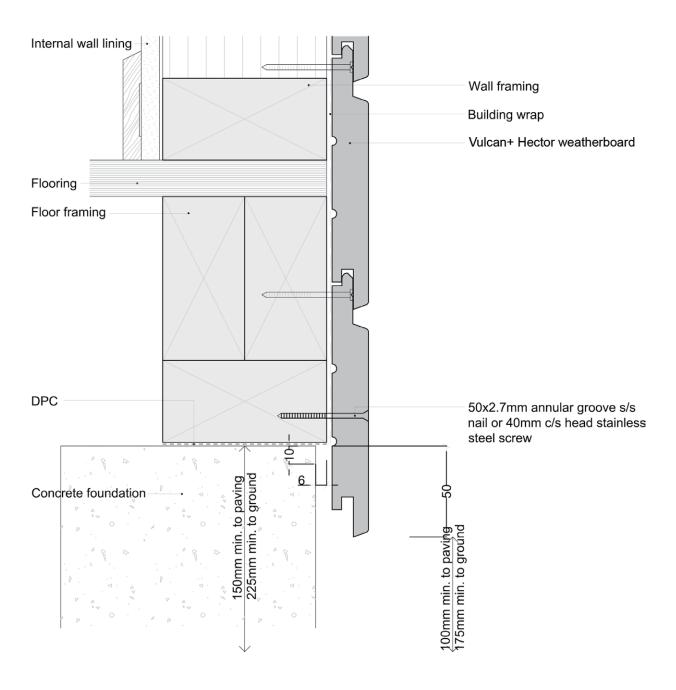
Base of Wall - Concrete Floor, Direct Fix

Scale 1:2

Date 03/09/14



- Weatherboards must be coated with at least one coat all sides prior to fixing.
- Fixing points must be pre-drilled minimum 1mm smaller than the fastener.
- 3. Cut ends and exposed timber must be sealed with an approved coating or end seal.





Vulcan+ Hector weatherboard

Base of Wall - Timber Floor, Direct Fix

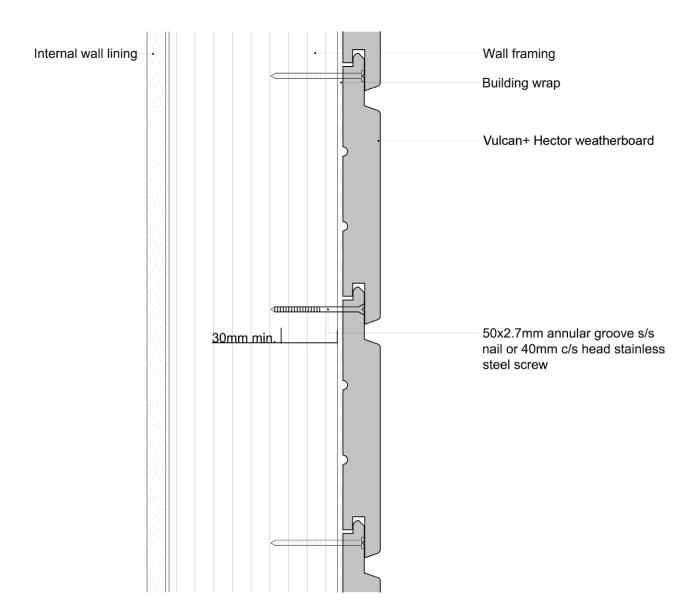
Date

03/09/14

Scale

1:2

- Weatherboards must be coated with at least one coat all sides prior to fixing.
- Fixing points must be pre-drilled minimum 1mm smaller than the fastener.
- Cut ends and exposed timber must be sealed with an approved coating or end seal.

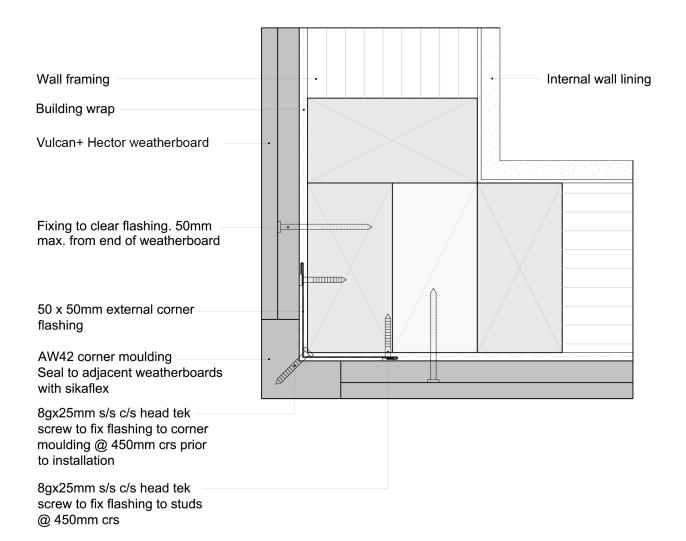


Packer Cavity Batten - Stained, Direct Fix

Scale 1:2



- 1. Weatherboards must be coated with at least one coat all sides prior to fixing.
- Fixing points must be pre-drilled minimum 1mm smaller than the fastener.
- 3. Cut ends and exposed timber must be sealed with an approved coating or end seal.



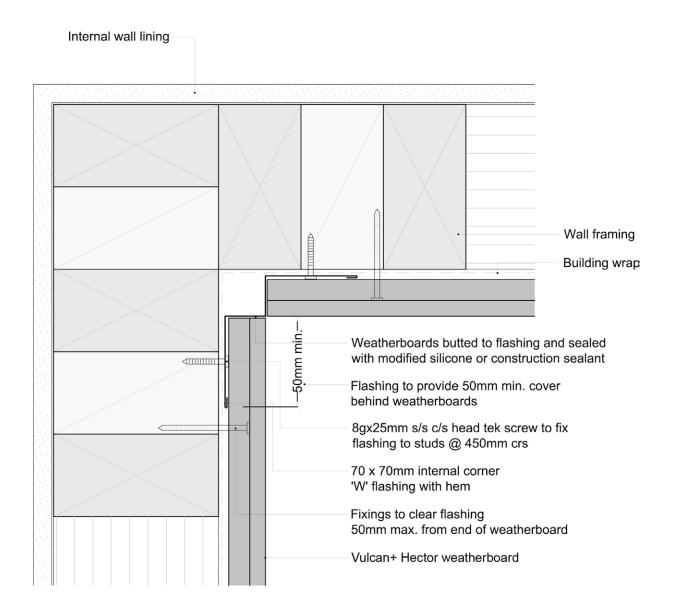


External 90° Corner – AW42 Moulding, Direct Fix

Scale 1:2



- Weatherboards must be coated with at least one coat all sides prior to fixing.
- Fixing points must be pre-drilled minimum 1mm smaller than the fastener.
- Cut ends and exposed timber must be sealed with an approved coating or end seal.



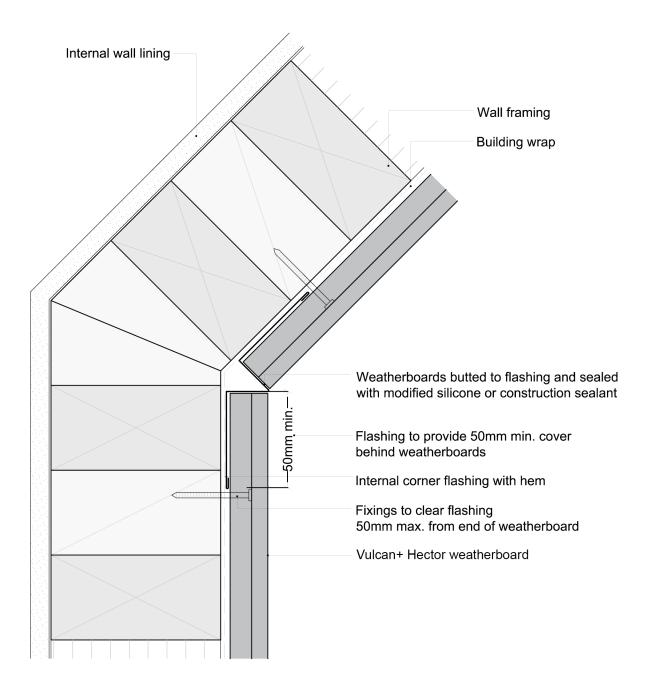
Vulcan+	Hector	weatherboard
vuicari	пестог	Weatherboard

Internal 90° Corner – Flashing, Direct Fix

Scale 1:2



- Weatherboards must be coated with at least one coat all sides prior to fixing.
- Fixing points must be pre-drilled minimum 1mm smaller than the fastener.
- 3. Cut ends and exposed timber must be sealed with an approved coating or end seal.



Vulcan+	Hector	weathe	rboard
---------	--------	--------	--------

Internal 135° Corner – Flashing, Direct Fix

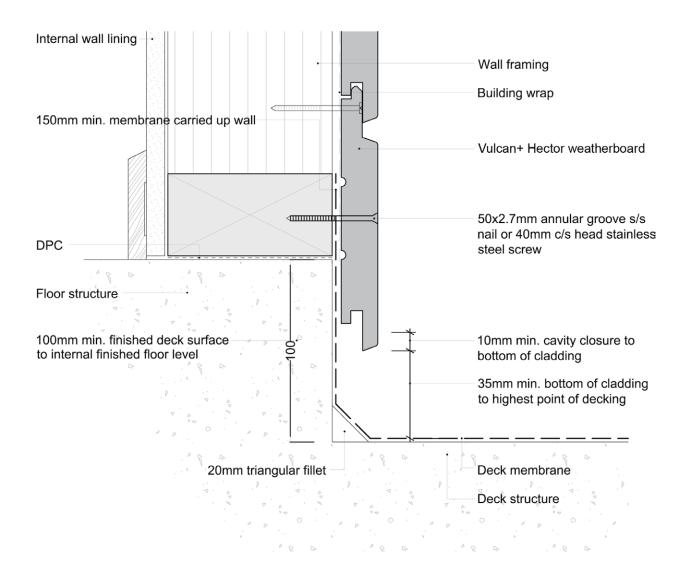
Scale 1:2



- 1. Weatherboards must be coated with at least one coat all sides prior to fixing.
- 2. Fixing points must be pre-drilled minimum 1mm smaller than the fastener.
- 3. Cut ends and exposed timber must be sealed with an approved coating or end seal.

Building better choice

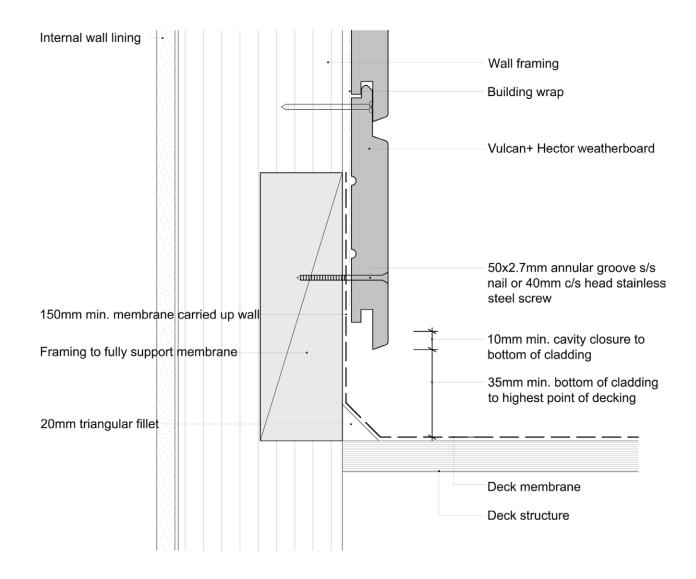
© 2014 Abodo Wood Ltd



Vulcan+ Hector weatherboard Enclosed Deck - Concrete Substrate, Direct Fix		12	
Urbanline ARCHITECTURAL	Phone 1300 658 638 Email sales@urbanline.com.au For further product information and downloads Visit urbanline.com.au	Drawing No.	

HH.D.F.41

- Weatherboards must be coated with at least one coat all sides prior to fixing.
- Fixing points must be pre-drilled minimum 1mm smaller than the fastener.
- 3. Cut ends and exposed timber must be sealed with an approved coating or end seal.

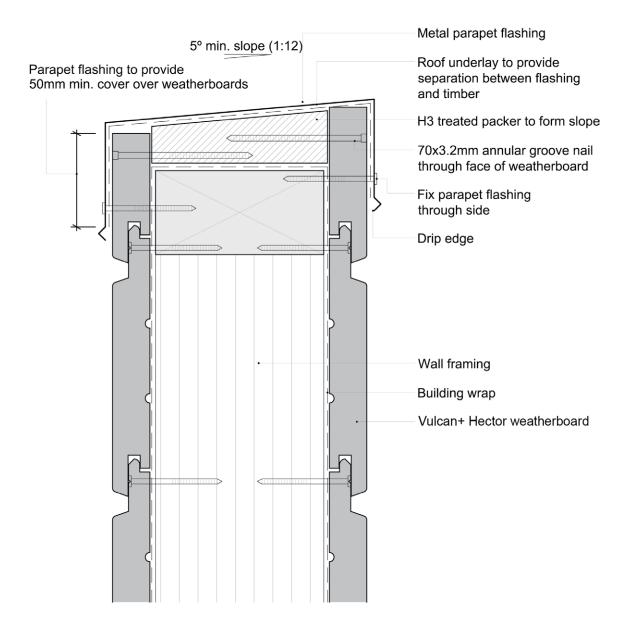


Enclosed Deck - Timber Substrate, Direct Fix

Scale 1:2

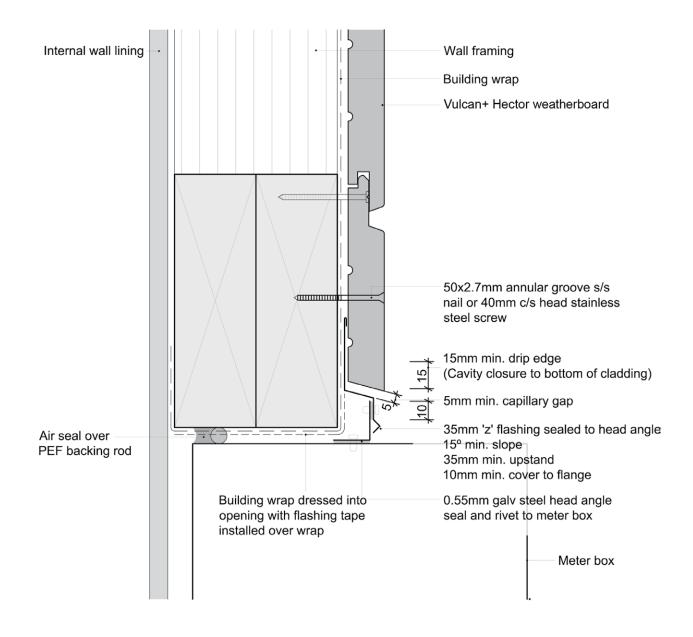


- 1. Weatherboards must be coated with at least one coat all sides prior to fixing.
- 2. Fixing points must be pre-drilled minimum 1mm smaller than the fastener.
- 3. Cut ends and exposed timber must be sealed with an approved coating or end seal.



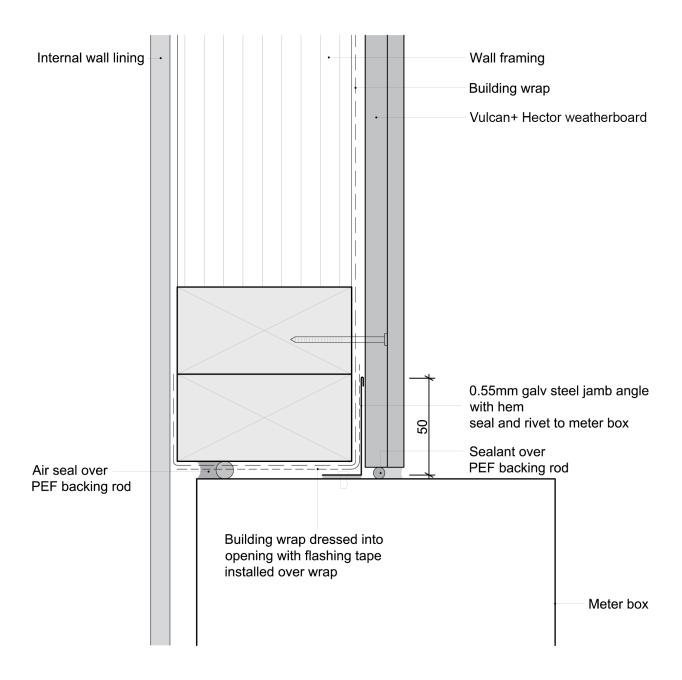
Vulcan+ Hector weatherboard Parapet Balustrade Cap Flashing, Direct Fix		Scale 1:2 Date 03/09/14	
Urbanline ARCHITECTURAL Building better choice	Phone 1300 658 638 Email sales@urbanline.com.au For further product information and downloads Visit urbanline.com.au © 2014 Abodo Wood Ltd	Drawing No. HH.D.F.43	

- Weatherboards must be coated with at least one coat all sides prior to fixing.
- Fixing points must be pre-drilled minimum 1mm smaller than the fastener.
- Cut ends and exposed timber must be sealed with an approved coating or end seal.



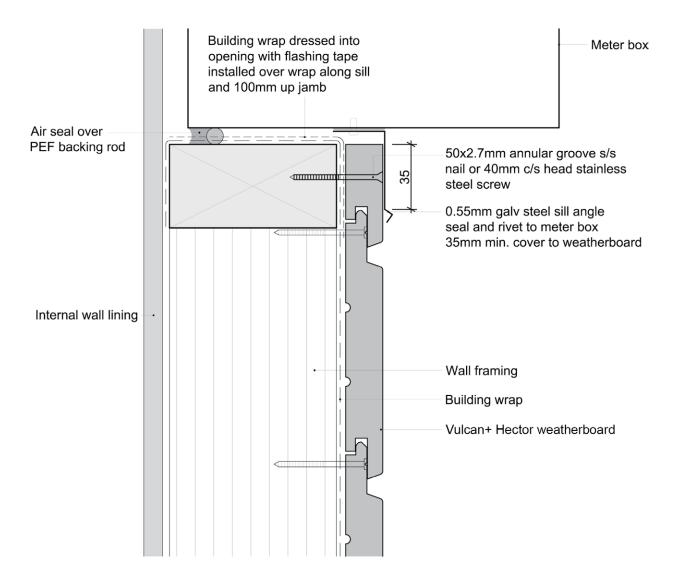
Vulcan+ Hect Meter Box Head Detail, I	or weatherboard Direct Fix	Scale 1:2	Date 03/09/14
Urbanline ARCHITECTURAL Building better choice	Phone 1300 658 638 Email sales@urbanline.com.au For further product information and downloads Visit urbanline.com.au © 2014 Abodo Wood Ltd	Drawing No. HH.D.F.51	

- 1. Weatherboards must be coated with at least one coat all sides prior to fixing.
- 2. Fixing points must be pre-drilled minimum 1mm smaller than the fastener.
- Cut ends and exposed timber must be sealed with an approved coating or end seal.



Vulcan+ Hector weatherboard Meter Box Jamb Detail, Direct Fix		Scale Date 1:2 03/09/14	
Urbanline ARCHITECTURAL Building better choice	Phone 1300 658 638 Email sales@urbanline.com.au For further product information and downloads Visit urbanline.com.au © 2014 Abodo Wood Ltd	Drawing No. HH.D.F.52	

- 1. Weatherboards must be coated with at least one coat all sides prior to fixing.
- 2. Fixing points must be pre-drilled minimum 1mm smaller than the fastener.
- 3. Cut ends and exposed timber must be sealed with an approved coating or end seal.

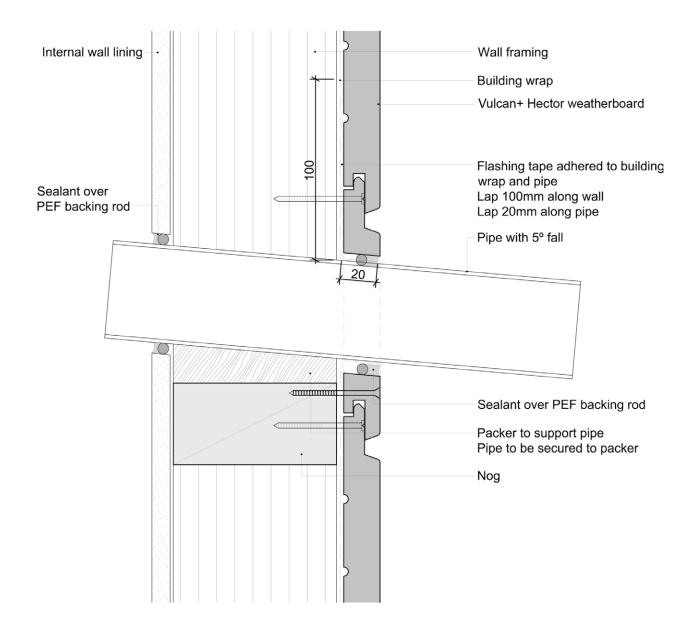


Vulcan+ Hector weatherboard Meter Box Sill Detail, Direct Fix		Scale 1:2	Date 03/09/14
Urbanline ARCHITECTURAL	Phone 1300 658 638 Email sales@urbanline.com.au For further product information and downloads Visit urbanline.com.au	Drawing No. HH.D.F.53	

© 2014 Abodo Wood Ltd

Building better choice

- Weatherboards must be coated with at least one coat all sides prior to fixing.
- Fixing points must be pre-drilled minimum 1mm smaller than the fastener.
- Cut ends and exposed timber must be sealed with an approved coating or end seal.



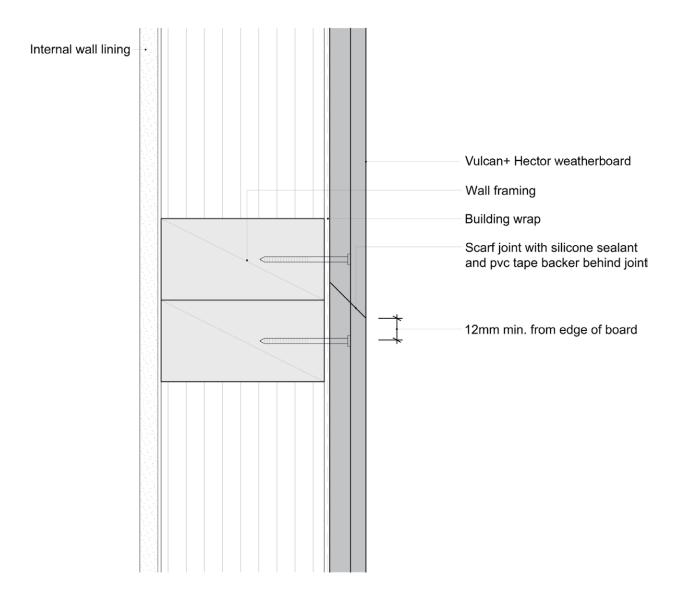
Vulcan+	Hector	weatherboard
vuicali	IICLLUI	weatherboard

Pipe Penetration, Direct Flx

Scale 1:2



- Weatherboards must be coated with at least one coat all sides prior to fixing.
- Fixing points must be pre-drilled minimum 1mm smaller than the fastener.
- Cut ends and exposed timber must be sealed with an approved coating or end seal.



A / 1	4.4	4.4	
Vulcan+	Hector	weather	board

Weatherboard Join - Birdseye, Direct Fix

Scale 1:2

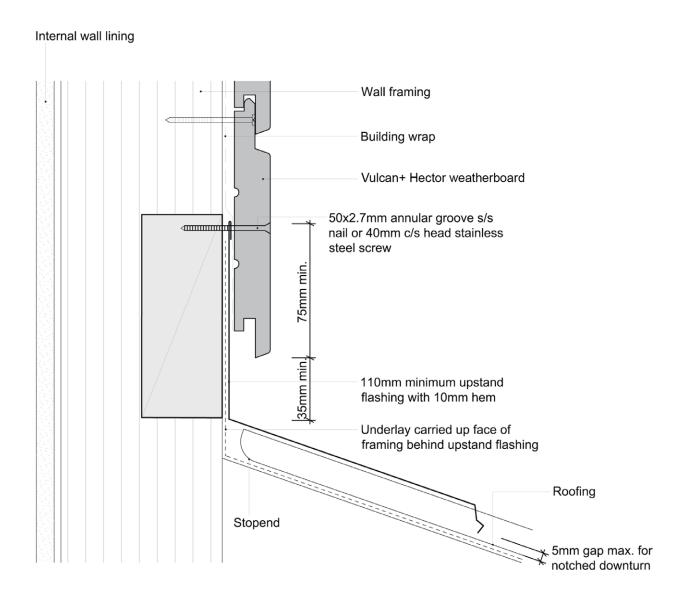
03/09/14



Phone 1300 658 638 Email sales@urbanline.com.au
For further product information and downloads Visit urbanline.com.au
© 2014 Abodo Wood Ltd

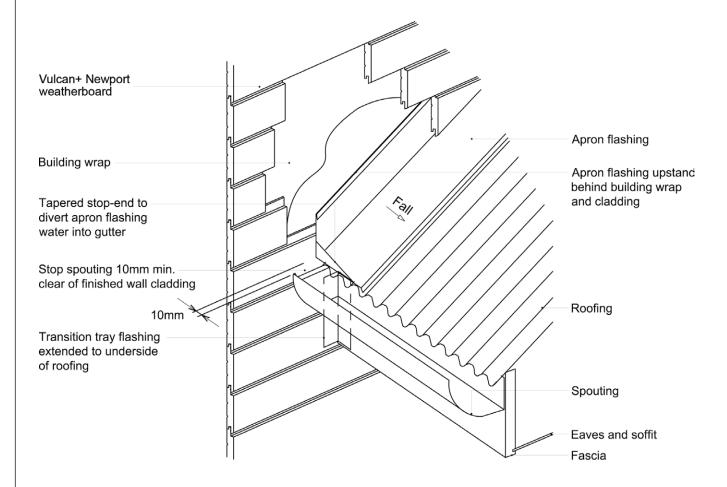
Drawing No. HH.D.F.55

- Weatherboards must be coated with at least one coat all sides prior to fixing.
- Fixing points must be pre-drilled minimum 1mm smaller than the fastener.
- Cut ends and exposed timber must be sealed with an approved coating or end seal.



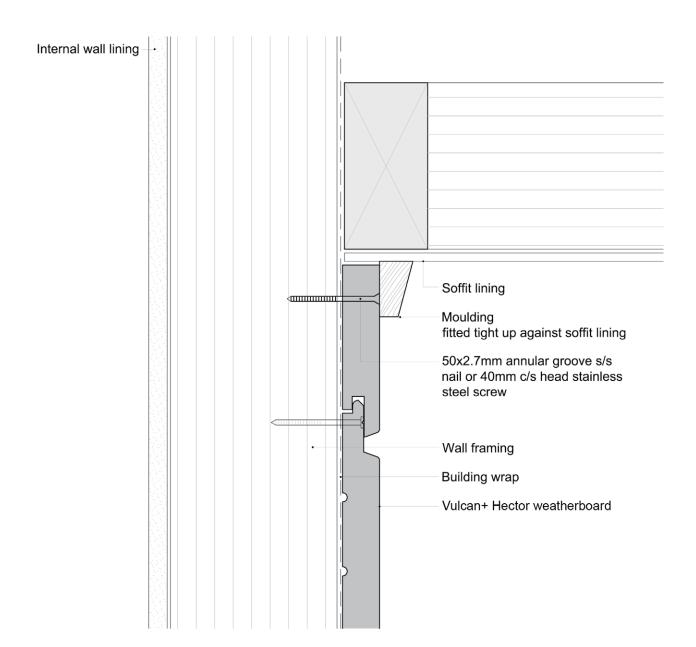
Vulcan+ Hector weatherboard Apron Flashing, Direct Fix		Scale 1:2	Date 03/09/14
Urbanline ARCHITECTURAL Building better choice	Phone 1300 658 638 Email sales@urbanline.com.au For further product information and downloads Visit urbanline.com.au © 2014 Abodo Wood Ltd	Drawing No. HH.D.F.57	

- Weatherboards must be coated with at least one coat all sides prior to fixing.
- 2. Fixing points must be pre-drilled minimum 1mm smaller than the fastener.
- Cut ends and exposed timber must be sealed with an approved coating or end seal.



Vulcan+ Hector weatherboard Roof Kick-out Flashing Cavity Detail, Direct Fix		Scale 1:2	Date 03/09/14
Urbanline ARCHITECTURAL Building better choice	Phone 1300 658 638 Email sales@urbanline.com.au For further product information and downloads Visit urbanline.com.au © 2014 Abodo Wood Ltd	Drawing No. HH.D.F.58	

- Weatherboards must be coated with at least one coat all sides prior to fixing.
- Fixing points must be pre-drilled minimum 1mm smaller than the fastener.
- Cut ends and exposed timber must be sealed with an approved coating or end seal.



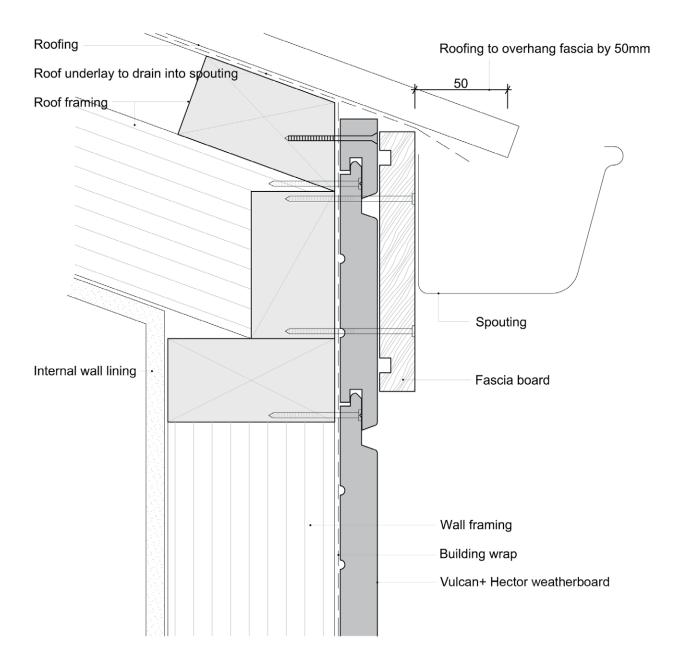
A / 1	4.4	4.4	
Vulcan+	Hector	weather	board

Top of Wall - Flat Soffit, Direct Fix

Scale 1:2



- Weatherboards must be coated with at least one coat all sides prior to fixing.
- Fixing points must be pre-drilled minimum 1mm smaller than the fastener.
- Cut ends and exposed timber must be sealed with an approved coating or end seal.



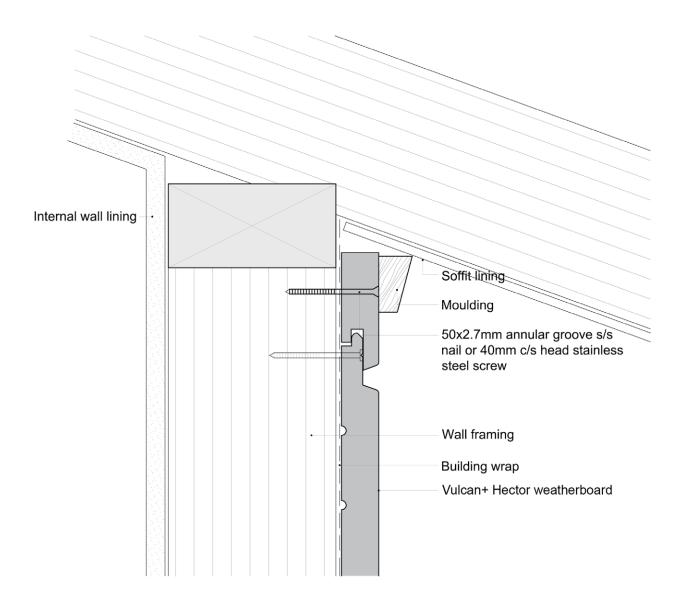
Vulcan±	Hector	weatherboard
Vulcalit	пестог	weatherboard

Top of Wall – No Soffit, Direct Fix

Scale 1:2



- Weatherboards must be coated with at least one coat all sides prior to fixing.
- Fixing points must be pre-drilled minimum 1mm smaller than the fastener.
- Cut ends and exposed timber must be sealed with an approved coating or end seal.



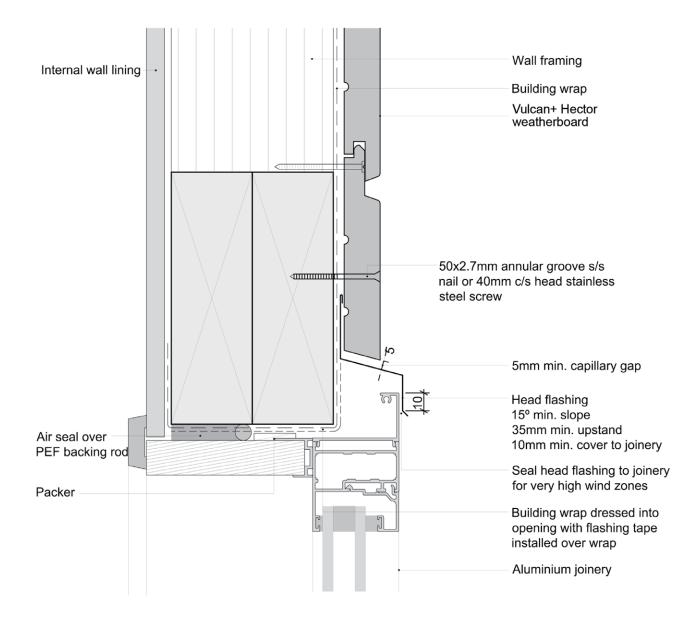
Vulcan+	Hector	weather	hoard
vuicalit	IICCLUI	weather	DUGIU

Top of Wall - Sloping Soffit, Direct Fix

Scale 1:2

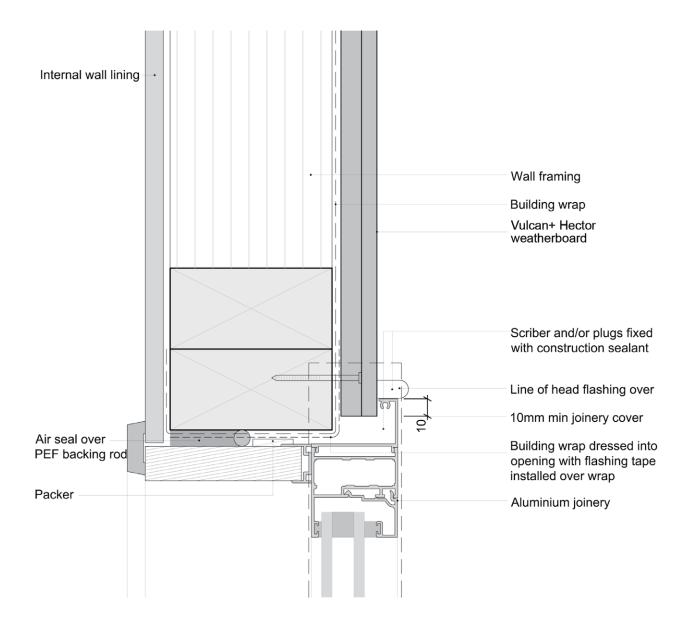


- Weatherboards must be coated with at least one coat all sides prior to fixing.
- Fixing points must be pre-drilled minimum 1mm smaller than the fastener.
- Cut ends and exposed timber must be sealed with an approved coating or end seal.



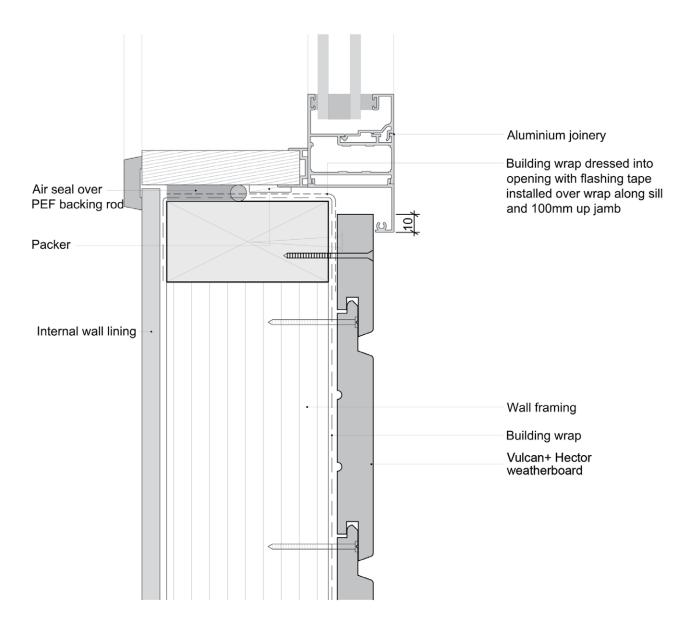
Vulcan+ Hector weatherboard Window Head, Direct Fix		Scale 1:2	Date 03/09/14
Urbanline ARCHITECTURAL Building better choice	Phone 1300 658 638 Email sales@urbanline.com.au For further product information and downloads Visit urbanline.com.au © 2014 Abodo Wood Ltd	Drawing No. HH.D.F.71	

- Weatherboards must be coated with at least one coat all sides prior to fixing.
- Fixing points must be pre-drilled minimum 1mm smaller than the fastener.
- Cut ends and exposed timber must be sealed with an approved coating or end seal.



Vulcan+ Hector weatherboard Window Jamb, Direct Fix		Scale 1:2	Date 03/09/14
Urbanline ARCHITECTURAL Building better choice	Phone 1300 658 638 Email sales@urbanline.com.au For further product information and downloads Visit urbanline.com.au	Drawing No. HH.D.F.72	

- Weatherboards must be coated with at least one coat all sides prior to fixing.
- 2. Fixing points must be pre-drilled minimum 1mm smaller than the fastener.
- 3. Cut ends and exposed timber must be sealed with an approved coating or end seal.



Vulcan+ Hector weatherboard Window Sill, Direct Fix		Scale 1:2		
Urbanline ARCHITECTURAL Building better choice	Phone 1300 658 638 Email sales@urbanline.com.au For further product information and downloads Visit urbanline.com.au © 2014 Abodo Wood Ltd	Drawing No. HH.D.F.73		