

© 2021 Anston Architectural Products
A member of the SVC Group



Factory 4, 1001 Mountain Hwy Boronia VIC 3155
1300 788 694
anston.com.au
Join us on Instagram / Facebook / Twitter / LinkedIn / J

#### Image on cover

100mm dropdown pool coping in Anston Granite Range Atlas provides a contemporary finish at this private residence Landscape Design: Kate Patterson / Landscape Construction: Bayside Pools & Paving Photography: Impress Photography



PRODUCT CATALOGUE





# Contents

PAVING	6
POOL COPING	20
PLANTERS	26
FURNITURE	30
STEPS & RISERS	36
LANDSCAPE FEATURES	38
BESPOKE	40



# Australia's finest paving products, hand-crafted in Melbourne using the best quality materials.



Anston's 25-colour palette is divided into four distinct ranges:

#### Granite, Traditional, Ironstone and Pebble.


All 25 colours are available across the entire suite of Anston products.

Over 150 sizes are available in our stock selection. Custom paver sizes, colours and finishes are also available upon request.

All pavers are made to order. Please allow a lead time of 4-5 weeks for standard products and 7-8 weeks for custom products.



Granite is known for its metallic sparkle, created by reflective chips of Australian black granite.




ANSTON

# Traditional Range






Ironstone makes a bold statement, characterised by large chunks of exposed local stone aggregates that add variety and intrigue.




ANSTON



There's more to the Pebble range than meets the eye, as multiple flecks of stone and quartz peek subtly through the surface.









# Standard Paving Sizes



# Circular Paving

COBBLES		
L	W	Т
100	100	46

2 SERIES		
L	W	Т
200 200 250	200 200 250	46 60 46

3 SERIES		
L	W	Т
300 300 300 300	150 200 300 300	46 46 46 68

4 SERIES		
L	W	Т
400 400 400 450	200 400 400 450	46 46 68 46

5 SERIES		
L	W	Т
500 500 500 500 500 500 500	250 250 300 300 350 400 500	46 68 46 58 46 46 46

6 SERIES		
L	W	Т
600 600 600 600 600 600 600 600	200 300 300 350 400 400 450 450 500 600	68 46 68 46 46 68 46 68 46
600	600	68

7 SERIES		
L	W	Т
700 700 750 750 750 750	300 700 350 500 750 750	68 46 68 46 46

8 SERIES		
L	W	Т
800 800 800 800 800	400 400 500 600 800	46 68 46 46 46

9 SERIES		
L	W	Т
900 900 900	450 450 600	46 68 68

10 SERIES		
L	W	Т
1000	250	68
1000	300	68
1000	350	68
1000	400	68
1000	500	46
1000	500	68
1000	600	68
1000	1000	46

12 SERIES		
L	W	Т
1200 1200 1200 1200	300 400 600 1200	68 68 68 68

time for paving is 4-5

#### Need a size that isn't listed here?

CIRCULAR SERIES		
ØD	Т	
300 350 400 450 500 600 700 800 800 800 900 1000 1000 1200 1500	50 50 50 50 50 50 50 70 175 50 70 150 75 75	



Circular steppers rise out of the plant bed in this award-winning MIFGS 2016 show garden.

Design: Candeo Design


Contractor: Semken Landscaping



# Large Format Paving Slabs

Create a bold statement with large concrete paving steppers or floating stair landings.





LARGE FORMAT SERIES		
L	W	Т
1000 1000	500 1000	98 98
1200 1200 1200	400 800 1200	98 98 98
1400	1000	98
1500 1500 1500 1500 1500 1500 1500 1500	400 500 500 600 600 750 900 1000 1500	68 68 98 68 98 68 68 98 68
1800 1800	600 800	98 98
2000 2000 2000 2000	500 600 600 1200	98 68 98 98
2400	600	98
2500	500	98

Images, top to bottom:

Brighton residence Design: McKimm

Mt Eliza residence

Design: Desired Effect Landscapes

# Cladding Sizes



CLADDING SERIES		
L	W	Т
400	400	30
500	100	20
500	250	30
500	500	30
600	300	30

Thinner, lightweight pieces suitable for installation in vertical applications.

Custom cladding sizes are also available upon request.





# Standard Paving Finishes

BLASTED

Slight exposure of the aggregate material and a coarse surface texture.



The standard finish for Anston pavers is a blasted finish. Honed finishes are available at an additional charge.



HONED


Clear exposure of the aggregate material and a smooth surface texture.





The use of ashlar or herringbone paving patterns in a paving layout adds a layer of sophistication, as well as an opportunity to display beautiful craftsmanship.

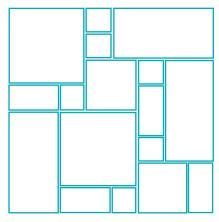
**ASHLAR 600** 



1.5m x 1.5m

AS	ASHLAR 600 UNITS			
L	W	Т	pcs	
600 600 300	600 300 300	46 46 46	3 4 5	

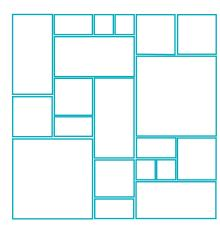
**ASHLAR 750** 



2m x 2m

ASHLAR 750 UNITS			
L	W	Т	pcs
750 1000 500 500 250	750 500 500 250 250	46 46 46 46 46	2 3 2 4 6

ASHLAR 1000



2.5m x 2.5m

ASHLAR 1000 UNITS			
L	W	Т	pcs
1000 1000 500 500 250	1000 500 500 250 250	46 46 46 46 46	2 4 6 4 4

HERRINGBONE
UNIT SIZES

L W T

300 150 46
500 250 46
600 200 68

250

300

68

68

1000

1000

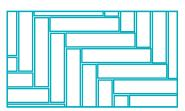
STANDARD HERRINGBONE



DOUBLE HERRINGBONE



DIAGONAL HERRINGBONE





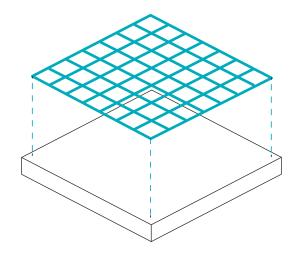


# **Pedestal Paving**

Laying paving on pedestals is a popular installation technique that brings a range of attractive benefits.

However, failure of pedestal pavers due to heavy impact loads can put pedestrians at a higher risk of injury from falling, compared to a standard paving installation on a solid base.

Anston's pedestal paving range has been carefully engineered to resolve this issue. A sturdy steel mesh is embedded within the body of the paver, ensuring that any fractures in the paver do not affect its structural integrity.



4 SERIES		
L	W	Т
400 400	400 400	50 70

5 SERIES		
L	W	Т
500 500 500 500 500 500 500	200 250 250 300 350 400 500	50 50 70 50 50 50
500	500	70

6 SERIES			
L	W	Т	
600 600 600 600 600 600 600 600 600 600	200 200 250 300 350 400 400 450 450 600	50 70 50 50 70 50 50 70 50 70	

7 SERIES		
L	W	Т
700 700 700 750 750	300 300 350 300 350	50 70 50 50 70

8 SERIES		
L	W	Т
800 800 800 800	300 350 400 400	50 50 50 70

9 SERIES		
L	W	Т
900 900	450 450	50 70

10 SERIES					
L	W	Т			
1000	200	70			
1000	250	70			
1000	300	70			
1000 1000	350 350	50 70			
1000	400	50			
1000	400	70			

12 SERIES					
L	W	Т			
1200 1200	300 400	70 70			

15 SERIES						
L	W	Т				
1500	400	70				

### Need a size that isn't listed here?

Custom pedestal paving sizes are also available upon request.

Contact your Anston representative for more information.

# Concrete steps lead to an inviting pool oasis, surrounded by dropdown pool coping in the same style and colour. Design & Construction: Secret Gardens of Sydney Deliverables: Vega paving, dropdown pool coping and dropdown step coping. Photography: Nicholas Watt

# Anston's engineered pool coping solutions are the designer's choice for traditional and modern pools.





# Coping Profiles



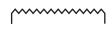




SQUARE EDGE

**BULLNOSE** 

**DROPDOWN** 



**BLASTED** 

All coping units are made with a blasted finish. We do not apply honed finishes to pool coping as honed surfaces can be very slippery when wet

In addition to our extensive selection of standard sizes, we can create **bespoke** curved or straight coping pieces to suit renovations of existing pools or creation of entirely new designs.

Our versatile coping formats can double as step treads for both internal and external applications, as well as wall capping, garden edging or plinths.

All coping units are made to order. Please allow a lead time of 4-5 weeks for standard products and 7-8 weeks for custom products.



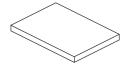
# Coping Sizes

#### Note:

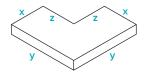
The finished edge is typically on the longest edge of each coping unit.

This applies to all three coping profiles.

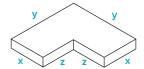
#### **SQUARE EDGE**



#### **EXTERNAL MITRE** CORNER



#### **INTERNAL MITRE CORNER**



SQU	SQUARE EDGE			SQUARE EDGE			SQU	ARE E	DGE
L	W	Т		L	W	Т	L	W	Т
200 250 300 300 400 400 500 500 500 500 500 500 500 600 600 6	200 250 150 300 300 200 400 250 300 350 400 500 500 500 300 300 300 300 300 400 400 400 600 600 600 600	50 50 50 50 70 50 70 50 70 50 70 100 150 70 100 50 70 100 50 70 100 50 70 100 150 70 100 150 70 200 200 200 200 200 200 200		700 700 700 700 750 750 750 750 750 750	300 350 700 350 500 500 750 750 400 400 500 600 800 800 800 400 450 600 900 250 300 350 400 400 450 450 450	70 70 70 70 70 70 50 70 100 50 70 100 50 70 100 50 70 100 50 70 100 50 70 70 50 70 70 70 70 70 70 70 70 70 70 70 70 70	1000 1000 1000 1000 1000 1000 1000 100	500 500 500 600 700 700 1000 1000 1000 200 300 400 500 600 650 800 900 1200 1200 750 1000 1000 500 500	50 70 100 50 50 70 70 50 100 70 70 70 100 70 70 100 70 100 70

SQUARE EDGE							
Х	Υ	Z	Т				
250	500	250	50				
250	500	250	70				
300	600	300	50				
300	600	300	70				
350	700	350	50				
400	800	400	50				
400	800	400	70				
500	1000	500	50				
500	1000	500	70				

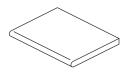
SQUARE EDGE							
Х	Υ	Z	Т				
250	500	250	50				
250	500	250	70				
300	600	300	50				
300	600	300	70				
350	700	350	50				
400	800	400	50				
400	800	400	70				
500	1000	500	50				
500	1000	500	70				



Square edge pool coping in Anston Granite Range Vega. Design & Construction: Elite Pools & Landscapes Photography: Longshot Images

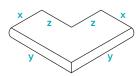


#### **BULLNOSE**



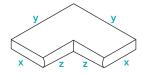
BULLNOSE					
L	W	Т			
400 500 500 600 600 600 750 750 800 950 1000 1000 1500	400 322 500 300 400 500 600 300 750 400 450 400 500 500 600	50 50 50 50 50 50 50 50 50 50 50 70			

#### **EXTERNAL MITRE CORNER**



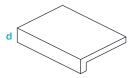
BULLNOSE							
Х	Υ	Z	Т				
250 300 500	600 600 1000	350 300 500	50 50 50				

#### **INTERNAL MITRE** CORNER



BULLNOSE						
Х	Υ	Z	Т			
250 300 322 350 400	500 800 822 850 900	250 500 500 500 500	50 50 50 50 50			

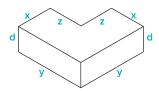
#### **DROPDOWN**



D: Length of dropdown

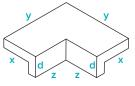
	DROPI	DOWN	
L	W	Т	D
400 400 450 500 500 500 600 600 600 800 800 800 1000 1000 100	800 1000 450 500 1000 1000 300 300 600 400 400 400 250 350 400 450 450 500 600 750 350 350 350 400 450 450 450 450 450 450 450 450 4	50 50 50 50 50 50 50 50 50 50 50 50 50 5	100 100 100 100 180 100 180 100 180 100 180 100 10

#### **EXTERNAL MITRE** CORNER




DROPDOWN							
X	Υ	Z	Т	D			
250	1000	750	50	100			
300	1000	700	50	100			
350	1000	650	50	100			
350	1000	650	50	180			
400	1000	600	50	100			
400	1000	600	50	180			
450	1000	550	50	100			
450	1000	550	50	180			
500	1000	500	50	100			
500	1000	500	50	180			

#### **INTERNAL MITRE** CORNER



DROPDOWN							
X	Υ	Z	Т	D			
300 300 250 300 350 350 400 400 450 450 500	800 800 1000 1000 1000 1000 1000 1000 1	500 500 750 700 650 650 600 550 550 500	50 50 50 50 50 50 50 50 50	100 180 100 100 100 180 100 180 100 180			







# Anston planters bring greenery into the home, utilising a delightful blend of soft and hard materials.

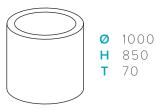




## Circular Planters

Circular planters have an internal wall taper, starting with a 70mm thickness at the top that widens to a 100mm wall thickness at the base.





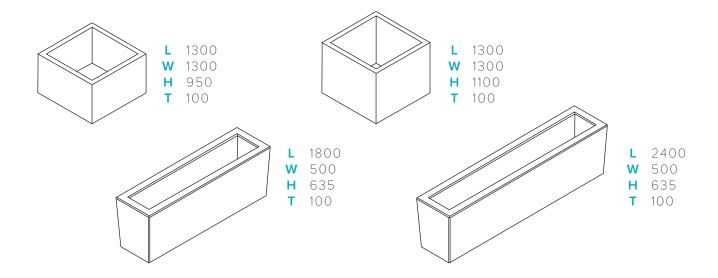




## Rectilinear Planters

Anston's large-format rectilinear planters are dual in functionality. Not only do they provide a strong, durable container for housing a garden bed, they are also immovable physical barriers due to their weight, particularly when filled with soil.

Rectilinear planters are commonly used in place of vehicular bollards as a means of pedestrian safety.









# The placement of outdoor furniture enriches the relationship between user and landscape.

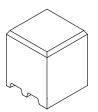


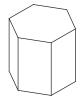
Anston's furniture range is available in all 25 Anston colours and a standard blasted finish. Custom colours and mixes, and a honed or polished finish, are also available upon request.

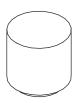
Outside our standard range, Anston offers **fully customised** pieces tailored to unique project requirements. Our in-house fabrication and engineering expertise allows us to assist clients throughout the fulfilment process. We like to begin the conversation as early as product specification, seeing each project right through to its final outcome.

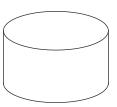
# **Individual Seats**

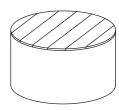
Apart from the standard selections available below, we also accept orders for custom seat prototypes.











500 500 **H** 600

480 **W** 416 **H** 450

**Ø** 440 **H** 500

1000 **H** 500

1000 **H** 550

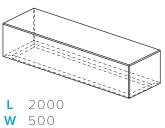






#### **BLOCK BENCH MODULE**

#### MIX-AND-MATCH BENCH SEAT SELECTOR

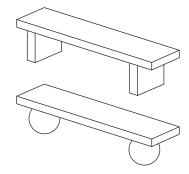


Features a 50mm rebated base.

500


BENCH TOPS		
L	W	Т
1500 2000	600 600	100 100

BENCH LEGS			
W	Т		
350 350 350 450	100 200 100 100		
ØD			
400			
	W 350 350 350 450		











Stride between levels in style with architectural concrete stair units - the perfect combination of beauty, strength and durability.



Ashburton Residence, VIC Design: PEOPL Group



## Treads and Risers

Architectural concrete stair treads and risers are practical for use in both internal and external applications.

Choose from our standard 25 colours or request a custom mix. Available surface finishes are blasted, honed and polished finishes.



Bigge Park, Liverpool NSW Design: Liverpool City Council



## **Curved Stair Units**


Custom and curved steps and risers are available, though they generally incur additional lead times.

If required, stair nosing units can also be supplied by Anston in a variety of colours.



We seek to embellish the urban landscape with architectural pieces that are equally as attractive as they are functional.





Custom sizes are available upon request.

Landscape features can be personalised using stencils to create expressed silhouettes of letters, numbers or vector images on the surface of the product. Please contact your Anston representative for more information.

# If you can draw it, we can make it. We specialise in the transition of ideas from paper to production.



Forge Apartments, South Yarra Design: Mirvac



883 Collins Street, Docklands Design: Koichi Takada Architects



Living Seawalls, Sydney Harbour Design: Reef Design Lab, SIMS

Anston welcomes all requests for bespoke products - we pride ourselves on our ability to deliver concrete solutions for our customers' unique requirements.

Whether you need a custom colour, shape or material, we encourage you to get in touch with us early in the design process so we can help you workshop your idea. Our in-house design and fabrication teams are well-equipped to recommend the most effective methods to achieve your bespoke design.



# Customisation - Paving



#### **COLOUR** / 'Here and Now' show garden, MIFGS 2014

Our design team has the flexibility to produce custom paving in a wide variety of traditional and non-traditional colours. This 2014 show garden featured a custom colour, Cuban Turquoise, created specifically for this project.

Design: Phillip Withers Landscape Design

Contractor: Semken Landscaping

Deliverables: Remi, Mimosa and Cuban Turquoise pavers



#### MATERIALITY / Acland Street Pedestrian Plaza, St Kilda VIC

Various stones and other materials such as coloured glass can be added to a concrete mix to produce an additional design detail. For example, the custom paving mix produced for the Acland Street project features a bluestone aggregate that matches the existing bluestone on site.

Design: BKK Architects & McGregor Coxall

Contractor: Melbourne Paving

Deliverables: Custom pentagonal and semi-circular pavers



#### SHAPE / Cluden Street residence, Brighton East VIC

The renovation of this back garden involved an retrofit of the paving and pool coping around the existing kidney-shaped pool. The pool curvature was measured on site, and custom coping units were then produced in the Anston factory to match the existing curve.

Design & Construct: Desired Effect

Deliverables: Custom pool coping and Ashlar paving in Atlas



# Customisation - Landscape Features and Furniture



#### FORM / St Kilda Promenade Upgrade

Concrete is a versatile material and can produce all sorts of interesting curves and shapes. The geometric concrete benches installed at the St Kilda Foreshore use striking lines and bold edges to create a unique design.

Design & Construct: City of Port Phillip

Deliverables: Geometric concrete bench modules




#### MIX DESIGN / Box Hill Institute

Custom concrete mix designs provide a world of choice, as the base colour and aggregate material selections impact the appearance of the final product. Special outdoor benches at the Box Hill Institute were produced in a charcoal base colour, embedded with photovoltaic fragments that glow in the dark.

Contractor: Ace Contractors Group

Deliverables: Polished concrete bench seats



#### **PERSONALISATION** / Tarneit spheres

For an extra touch, details such as stencilled or imprinted images, letters or patterns can be added onto the surface of our products. For example, this detailed frog silhouette is easily visible against the exposed aggregate finish of the sphere.

Contractor: UDL Group

Deliverables: Frog-stencilled spheres in Flint and Steel (Flint pictured)



# ANSTON

ARCHITECTURAL PRODUCTS

1300 788 694 anston.com.au













A MEMBER OF THE SVC GROUP