



Good and healthy work postures require flexible solutions. The changing tables from Pressalit Care have been carefully designed to enable staff working in nurseries, kindergartens and hospitals to care for children without subjecting their backs to heavy lifting.

Pressalit Care has more than 35 years of experience in the Care sector and the advantages of its products are clear:

- We focus on user-friendliness and safety.
- The electric height-adjustment feature makes it easy to adjust the table to the perfect working height.
- The materials and design make it easier to clean and thus optimises hygiene.
- The changing table can be supplied with an integrated wash basin and standard mixer taps, mixer taps with a pull-out nozzle or with touch-free mixer taps.
- A professional service team is ready to provide good advice and guidance on the changing tables.

The height-adjustable changing table is a sound investment in a safe working environment. It offers a flexible, hygienic and cost-effective solution, which has been designed to meet the demand for equipment that can be adjusted to correct working heights and thus minimize the number of physically straining and unnecessary lifts being carried out at work.

At Pressalit Care, we are dedicated to our designs and known for inspiration and pioneering products.

keep living

Products subject to minor technical modifications and design deviations, E. & O.E. Please observe the national standards with regard to recommended mounting heights.



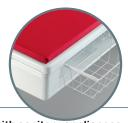
 Low start height wallhung changing tables
 Page
 4

 Wallhung changing tables
 Page
 5

 Freestanding changing tables
 Page
 6



Low start height, wallhung changing tables







Changing table with sanitary appliances

R8682000

 800×1400 mm, worktop with integrated sink on the right-hand side and tap with pull-out spout

R8684000

 $800\ x\ 1400\ mm$, worktop with integrated sink on the right-hand side and tap

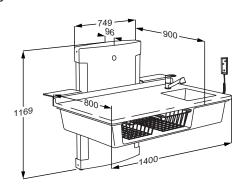
R8683000

 $800\,x\,1800$ mm, laminate worktop with stainless steel sink recessed into right-hand side and tap with pull-out spout

R8685000

800 x 1800 mm, laminate worktop with stainless steel sink recessed into right-hand side and tap

The changing tables are incl. electric motor with handcontrol, transformer, safety stop, feed/waste system. 2 wire baskets.



Height-adjustable from 300 – 1000 mm **Max. load R8682 - R8685:** 75 kg



Changing table

R8661000

 $800\ x\ 900$ mm, electric motor with hand control

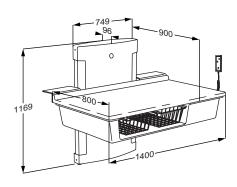
◀ R8662000

800 x 1400 mm, electric motor with hand control

R8663000

800 x 1800 mm, electric motor with hand control Laminate worktop

The changing tables are incl. transformer, safety stop, 2 wire baskets.



Height-adjustable from 300 – 1000 mm Max. load R8661 - R8663: 75 kg

Changing table, folding version

R8671000

800 x 900 mm, electric motor with hand control

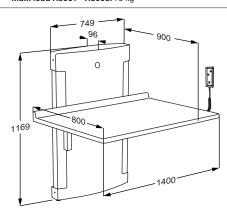
R8672000

800 x 1400 mm, electric motor with hand control

R8673000

800 x 1800 mm, electric motor with hand control Laminate worktop

The changing tables are incl. transformer



In raised position: 250 mm Height-adjustable from 300 – 1000 mm Max. load R8671 - R8673: 75 kg

Materials: ABS plastics, synthetic acrylic, powder-lacquered steel

Wallhung changing tables



Changing table with sanitary appliances

R8732000

800 x 1400 mm, worktop with integrated sink on the right-hand side and tap with pull-out spout

R8734000

 $800\ x$ 1400 mm, worktop with integrated sink on the right-hand side and tap

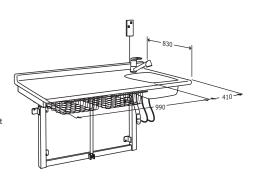
R8733000

800 x 1800 mm, laminate worktop with stainless steel sink recessed into right-hand side and tap with pull-out spout

R8735000

800 x 1800 mm, laminate worktop with stainless steel sink recessed into right-hand side and tap

The changing tables are incl. electric motor with hand control, transformer, feed/waste system, 2 wire baskets.



Height-adjustable from 650 – 1000 mm **Max. load R8732, R8734:** 75 kg **Max. load R8733, R8735:** 150 kg



Changing table

R8711000

 800×900 mm, electric motor with hand control

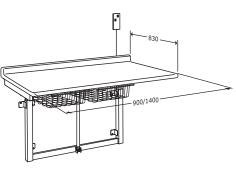
◀ R8712000

800 x 1400 mm, electric motor with hand control

R8713000

 800×1800 mm, electric motor with hand control Laminate worktop

The changing tables are incl. transformer, 2 wire baskets.



Height-adjustable from 650 – 1000 mm **Max. load R8711 - R8712:** 75 kg **Max. load R8713:** 150 kg



Changing table, folding version

R8721000

800 x 900 mm, electric motor with hand control

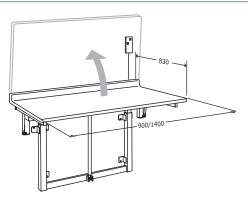
R8722000

800 x 1400 mm, electric motor with hand control

R8723000

 $800 \ x \ 1800 \ mm$, electric motor with hand control Laminate worktop

The changing tables are incl. transformer.



In raised position: 160 mm Height-adjustable from 650 – 1000 mm Max. load R8721 - R8722: 75 kg Max. load R8723: 150 kg

Materials: ABS plastics, synthetic acrylic, powder-lacquered steel

Freestanding changing tables



Changing table with sanitary appliances

R8652000

 $800\,x\,1400$ mm, worktop with integrated sink on the right-hand side and tap with pull-out spout

R8654000

 $800\ x$ 1400 mm, worktop with integrated sink on the right-hand side and tap

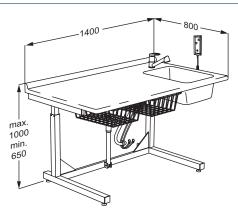
R8653000

 $800\,x\,1800$ mm, laminate worktop with stainless steel sink recessed into right-hand side and tap with pull-out spout

R8655000

800 x 1800 mm, laminate worktop with stainless steel sink recessed into right-hand side and tap

The changing tables are incl. electric motor with hand control, transformer, feed/waste system, 2 wire baskets.



Height-adjustable from 650 – 1000 mm **Max. load R8652, R8654:** 75 kg

Max. load R8653, R8655: 150 kg



Changing table

R8641000

800 x 900 mm, electric motor with hand control

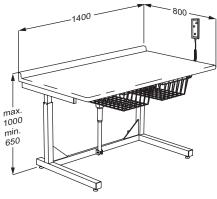
◀ R8642000

 $800 \times 1400 \text{ mm}$, electric motor with hand control

R8643000

800 x 1800 mm, electric motor with hand control Laminate worktop

The changing tables are incl. transformer, 2 wire baskets.



Height-adjustable from 650 – 1000 mm

Max. load R8641 - R8642: 75 kg

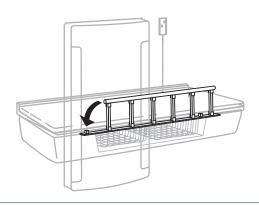
Max. load R8643: 150 kg



Accessories for changing tables

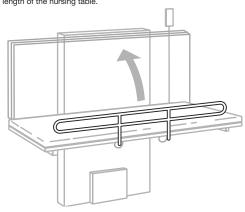
RB1921000 Guard rail

Fits on non foldable changing tables. Lenght: 900 - 1400 mm



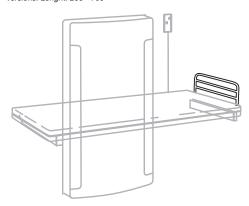
RB1922000 Guard rail

Fits on foldable changing tables. Length is adapted after the length of the nursing table.



R8707000 End rail

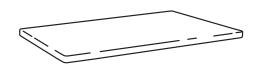
For mounting on changing tables, cannot be used on folding versions. Lenght: 200 - 700 $\,$



RB1901xxx Mattress for changing table 760 x 900 mm RB1902xxx Mattress for changing table 760 x 1400 mm RB1903xxx Mattress for changing table 760 x 950 mm RB1904xxx Mattress for changing table 760 x 1800 mm RB1905xxx Mattress for changing table 760 x 1350 mm

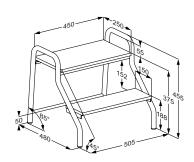
30 mm thight and Phthalate-free.

Delivered in sizes fitted to the different changing tables.



R8709000 Step ladder

2 steps, width: 505 mm.



Standard colour

(x

xxx = 000 White



Reduced functionality need not limit a person's development. For more than 35 years, the keep living philosophy has been a guiding principle for Pressalit Care's development of flexible kitchen and bathroom solutions for people with disabilities.

An underlying respect for the individual and his or her possibilities is also reflected in the company's relationship to society at large and the local community. At Pressalit, Corporate Social Responsibility (CSR) is deeply rooted in the company's strategy and values which provide direction for all parts of the organisation.

Pressalit Care's head office is located in Denmark.

www.pressalit.com

PRESSALIT.

Pressalit A/S

Pressalitvej 1 8680 Ry Danmark Tel.: +45 8788 8788

Fax: +45 8788 8789 E-mail: pressalit@pressalit.com

UK Sales - Presssalit Care plc

100 Longwater Avenue Green Park Reading RG2 6GP United Kingdom Tel.: +44 844 880 6950

Fax: +44 844 880 6951 E-mail: uk@pressalit.com

International Sales Department

Pressalitvej 1 8680 Ry Denmark

Tel.: +45 8788 8777 Fax: +45 8788 8669 E-mail: sales@pressalit.com





