



### TAPWARE RANGE



TAPS

MIXERS

ACCESSORIES

SHOWERS

# Caroma – Taps and bathroom accessories to inspire you

If you want some inspirational ideas for your bathroom, kitchen or laundry, make Caroma part of your plans. All Caroma taps, mixers, showers and accessories have that rare combination of sophistication, classic styling and timeless design. Caroma products not only look great, they are also designed to save precious water resources, providing the complete package for your home.

### Taps

•	Liano, Starlite	3
•	Trident Lever & Cross, Lusso Lever & Cross	4
•	Midas	5
•	Care	12

### Mixers

•	Track	5
•	Liano, Nordic	6
•	Opus, Acqua	7
•	Care	12

### Accessories

•	Irack, Liano	8
•	Cosmo, Midas	9

### Showers

•	Rain, Rail, Hand & Adjustable	10
•	Shower Systems, Fixed & Spray Patterns	11

### Technical Details

Check the specific

• Diagrams and specifications 13-19











certification on the product
packaging for full details

### LÍONO TAPS

A combination of timeless lines with simple right angles. Liano is the essence of minimalist design

- Modern cylindrical shape for easy clean and care
- Hard wearing, low maintenance solid brass construction
- Ceramic disc cartridge eliminates drips and minimises maintenance
- Also available: hob bath/spa set\*, wall top assemblies\* (horizontal or vertical platemount options available), washing machine set\*<sup>†</sup>, basin top assemblies\*
- Matching basins and accessories available





Its elegant rounded shape offers a subtle blend of softness and serenity

- Striking chrome finish
- Swivel basin and wall sink outlets offer greater water control
- Adjustable showerhead features 5 spray patterns & patented Stayfast® shower arm locks
- Bottom fixed taps and outlets for easy care
- Also available: washing machine set\*†, wall top assemblies\*

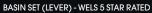


### Trident lever & cross taps

Classic styling, with two choices in handle design. Trident fits perfectly into both traditional or contemporary homes

- Universal, classic design with polished chrome finish
- Trident Lever features a ceramic disc cartridge for smooth, low maintenance operation & patented Stayfast® shower arm locks in place
- Swivel basin and wall sink outlets offer greater water control
- Hard wearing solid brass construction
- Also available: washing machine set (lever & cross)\*†, hob sink set (cross) - WELS 4 star rated, pillar tap set (cross) -WELS 5 star rated, wall top assemblies (lever & cross)\*, basin top assemblies (lever)\*







SHOWER SET (CROSS) - WELS 3 STAR RATED

BATH SET (LEVER)\*

All products pictured are available with cross or lever style handles.

# LUSSO lever & cross taps

Geometrically graceful, visually arresting. Stunning cross handle or simple lever styles make Lusso easy to look at and smooth to operate

- Hard wearing, low maintenance solid brass construction
- Striking chrome finish
- Smooth lines for easy clean and care
- Lusso Lever features ceramic disc cartridge, eliminates drips and minimises maintenance - optional for cross handle
- Also available: hob sink set (lever & cross) WELS 4 star rated, wall basin set (lever & cross) - WELS 5 star rated



BASIN SET (LEVER) - WELS 5 STAR RATED



SHOWER SET (CROSS) - WELS 3 STAR RATED




BATH SET (LEVER)\*

All products pictured are available with cross or lever style handles.

### Midas taps

A classic design with universal appeal that adds the midas touch to your bathroom


- Hard wearing, low maintenance, solid brass construction
- Striking chrome finish
- Swivel basin outlet
- Cross handle styling for ease of operation
- Patented Stayfast® shower arm locks in place
- Copper jumper valve allows ease of use and long term performance



### Track mixers

Track mixers and showers will elevate the feel of any bathroom. Choose the clean, contemporary European design without the European price

- Features an adjustable internal cartridge for ongoing water and energy savings
- Bold designer styling
- Water saving tapware without compromising on performance
- Also available: bath/shower mixer with diverter\*, a variety of shower options
- Matching accessories available from late 2010



### LÍONO mixers

Proudly Australian designed, this premium mixer range is guaranteed to meet the latest interior design trends. Its unique lever operation means easy and effortless water control

- Hard wearing, low maintenance solid brass construction
- Modern cylindrical shape for easy clean and care
- Also available: wall sink mixer WELS 4 star rated, wall basin mixer - WELS 5 star rated, bath/shower mixer w/rectangular plate\* (with or without diverter),



**BASIN MIXER - WELS 5 STAR RATED** 



SINK MIXER - WELS 4 STAR RATED

### Nordic mixers

A timeless design with a practical approach, Nordic mixers are designed with the whole family in mind

- Ideal for use by children with its pre-set temperature and flow settings
- Temperature limiting device saves energy
- Econoflow system reduces water consumption as maximum water flow is only achieved when the handle is lifted to its uppermost position
- Smoothly contoured lever for easy operation
- Extended lever handle option available for those with weaker hand mobility
- Also available: sink mixer (150mm) WELS 4 star rated



**BASIN MIXER - WELS 5 STAR RATED** 









SINK MIXER (240MM) - WELS 4 STAR RATED

### OPUS mixers

Cleverly designed with you in mind, Opus is a smart combination of performance and appeal

- Temperature and flow settings can be pre-set to save water and energy
- Long life, soft close cartridge reduces noisy water hammer
- Econoflow system reduces water consumption as maximum water flow is only achieved when the handle is lifted to its uppermost position
- Ergonomic, easy grip handle
- Hard wearing, solid brass construction
- Also available: sink mixer (150mm) WELS 4 star rated



### ACQUO mixers

A quality mixer from a trusted Australian brand, Acqua delivers affordable style and value

- Classic, easy clean design
- Chrome finish for easy co-ordination and durability
- Hard wearing, low maintenance solid brass construction
- Ergonomic, easy grip handle design
- Sink mixer features swivel outlet



### Track accessories **NEW**



With a dramatic European designer look, Track accessories are a stylish and functional addition to any modern bathroom

- Premium chrome finish
  Solid brass construction
  Designed to complement the Track mixer collection
  Available late 2010



### LIONO ACCESSORIES

Liano offers an uncomplicated and minimalist feel, adding timeless sophistication to your bathroom

- Solid metal components for a long life
- Designed to complement the Liano tap, mixer, shower and basin collection
- Also available: spare toilet roll holder



### COSMO ACCESSORIES

An extensive selection with a contemporary design at a surprisingly affordable price.

Cosmo accessories create the perfect finishing touch for any bathroom

- Designed to complement the Cosmo basin and toilet suite collection
- Metal construction ensures durability
- Also available: double towel swinging arm rail, towel rack, hand towel rail (250mm), soap basket, glass shelf - single, toilet brush and holder



Visit www.caroma.com.au to view the entire Cosmo collection

# MIDDS ACCESSORIES

A classic design with universal appeal that adds the midas touch to your bathroom

- Durable metal construction
- Complements both contemporary and traditional style bathrooms
- Extensive selection for a coordinated bathroom



### Showers

From luxurious rain showers to height adjustable rail showers, wall showers or hand showers, there is a Caroma shower to suit all your needs

#### **RAIN SHOWERS**

- Indulgent rain shower experience
- Sleek, minimalist desian
- 150mm shower WELS 3 star rated, 200mm and 250mm showers - WELS 2 star rated
- Shower arms sold separately

#### RAIL SHOWERS

- Height adjustable to suit the whole family
- A selection of contemporary designs
- Hand pieces can be removed from the rail for extra functionality and trouble free cleaning
- Easy clean feature helps break up residue ensuring a clean shower head
- Water saving without compromising performance



INDUS RAIN SHOWER -(150MM, 200MM OR 250MM)



HAND SHOWERS

- Multi function showers with the flexibility of a removable handpiece
- Easy clean feature helps break up residue ensuring a clean shower head
- Select from the bold, contemporary styling of Track, the sleek, minimalist styling of Liano, or the soft, contoured styling of Mystic
- Swivel hoses prevent kinking and coiling
- Water saving without compromising performance
- Allows easy cleaning of your shower recess



TRACK HAND SHOWER - WELS 3 STAR RATED

LIANO HAND SHOWER - WELS 3 STAR RATED (FOUR SPRAY PATTERNS)

MYSTIC HAND SHOWER - WELS 3 STAR RATED (FIVE SPRAY PATTERNS)

#### ADJUSTABLE WALL SHOWERS

- Modern designs with the flexibility to adjust the height and direction of flow
- Lusso features a uniform and consistent spray pattern
- Micara and Starlite offer a choice of five spray patterns, including two combination sprays & patented Stayfast® shower arm locks
- Water saving without compromising performance



LUSSO ADJUSTABLE WALL SHOWER - WELS 3 STAR RATED

MICARA / STARLITE ADJUSTABLE WALL SHOWER - WELS 3 STAR RATED (FIVE SPRAY PATTERNS)

#### SHOWER SYSTEMS

- Adjustable fixed shower outlet complemented by a stylish sleek hand piece
- Overhead shower combined with a separate hand shower allows user flexibility
- Includes bath/shower mixer with diverter to deliver a complete shower system
- Water saving without compromising performance



#### FIXED WALL SHOWERS

- Easy care designs with adjustable head to control the direction of flow
- Mystic offers a choice of five spray patterns, including two combination sprays
- Lumiere offers a choice of four spray patterns, including one combination spray
- Water saving without compromising performance





#### SHOWER SPRAY PATTERNS

Liano shower spray patterns









#### Micara & Starlite shower spray patterns











Mystic shower spray patterns











Lumiere shower spray patterns









### COI' TAPS & MIXERS

All Caroma Care taps and mixers feature a ceramic disc cartridge for smooth, easy activation to assist those with weaker hand mobility as well as providing low maintenance, drip free operation. Caroma Care mixers include an extended lever to provide easy reach, whilst Caroma Care taps include lever handles, ensuring a smooth activation

#### TRIDENT LEVER BASIN SET

- Distinctive design suitable for both traditional and contemporary styled homes
- WELS 5 star rated
- Optional coloured dress rings available
- Bath, wall sink, shower and washing machine\* sets are also available

#### LUSSO LEVER BASIN SET

- Easy and effortless water control
- WELS 5 star rated
- Bath, shower, hob sink and washing machine\* ets are also available

#### & NORDIC CARE BASIN MIXER

- Temperature limiting device saves energy
- WELS 5 star rated
- Bath/shower mixer (with or without diverter) and sink mixer (150mm and 240m<sup>‡</sup>) also available

### & OPUS CARE BASIN MIXER<sup>‡</sup>

- Long life, soft close cartridge reduces noisy water hammer
- Ergonomic, easy grip handle
- WELS 5 star rated
- Bath/shower mixer (with or without diverter) sink mixer (150mm and 240mm)‡ also available

#### & ACQUA CARE BASIN MIXER<sup>‡</sup>

- Classic, easy clean design
- WELS 5 star rated
- Bath/shower mixer (with or without diverter) and sink mixer‡ also available

#### **G SERIES RANGE**

- Ideal for hospitals, aged care facilities, schools, and in-house care
- Each set available in one easy order code or components available separately
- Handles available in three sizes 65mm,
   115mm, 150mm
- Multiple mix and match combinations available. Refer to Caroma Care Range Brochure or visit www.caroma.com.au for more details





TRIDENT LEVER BASIN SET



LUSSO LEVER BASIN SET



NORDIC CARE BASIN MIXER



ACQUA CARE BASIN MIXER

OPUS CARE BASIN MIXER



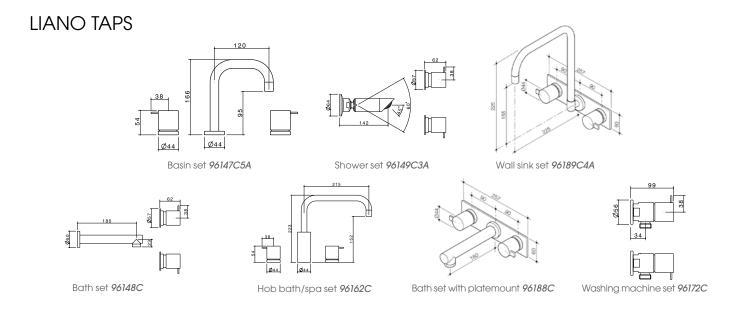
G SERIES CONCEALED LEVER HOB SINK SET

 ${}^{\ddagger}$ Care lever handle not included as standard, lever handle sold separately.

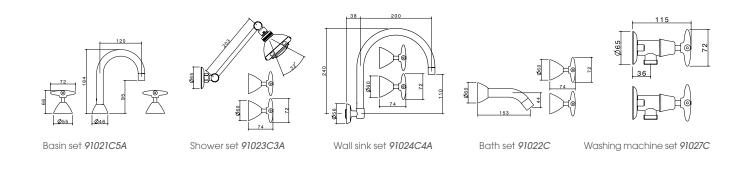


Can be installed to comply to AS 1428.1 disability standard required for public buildings.

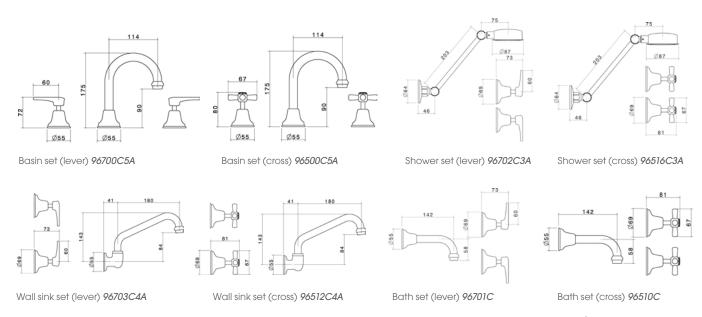
### Technical details - diagrams and specifications



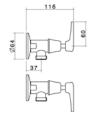
#### STARLITE TAPS



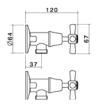
#### TRIDENT LEVER & CROSS TAPS



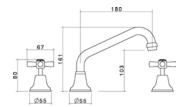
#### TRIDENT LEVER & CROSS TAPS



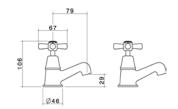
Washing machine set (lever) *96707C* 



Washing machine set (cross) *96540C* 



Hob sink set (cross) 96522C4A

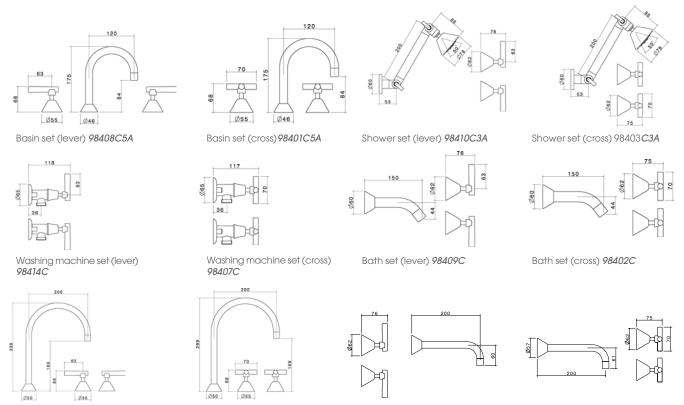


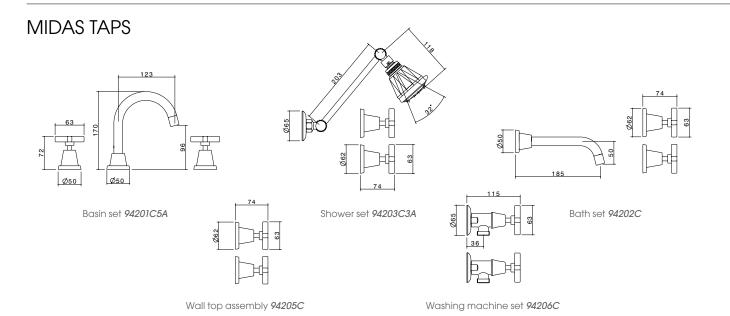
Pillar tap set (cross) 96555C5A

Wall basin set (cross) 98430C5A

#### LUSSO LEVER & CROSS TAPS

Hob sink set (lever) 98411C4A

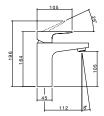




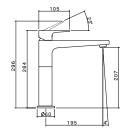
Wall basin set (lever) 98429C5A

Hob sink set (cross) 98404C4A

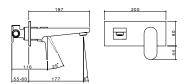
#### TRACK MIXERS



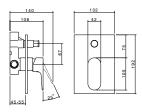
Basin mixer 90201C5A



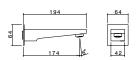
Sink mixer 90202C4A



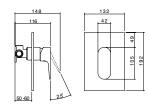
Wall basin mixer 90208C5A



Bath/shower mixer w/diverter 90204C

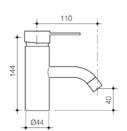


Bath outlet 90205C

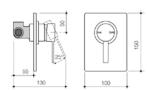


Bath/shower mixer 90203C

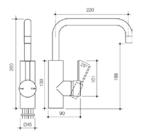
#### LIANO MIXERS



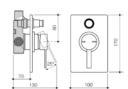
Basin mixer 96142C5A



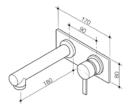
Bath/shower mixer rectangular plate *96145C* 



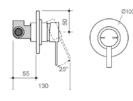
Sink mixer 96135C4A



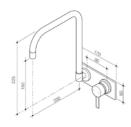
Bath/shower mixer w/diverter *96146C* 



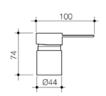
Bath mixer with 180mm straight outlet and platemount *96183C* Also available as a wall basin mixer *96183C5A* 



Bath/shower mixer round plate *96163C* 



Wall sink mixer 96185C4A

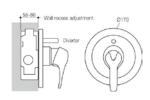


Hob mixer 96192C

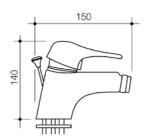
#### **NORDIC MIXERS**



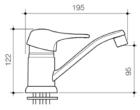
Basin mixer 90947C5A



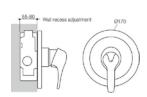
Bath/shower mixer w/diverter 90949C



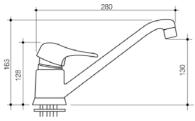
Bidette mixer 90950C



Sink mixer (150mm) 90960C4A

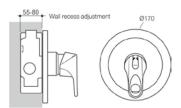


Bath/shower mixer 90948C

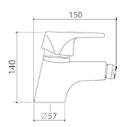


Sink mixer (240mm) 90946C4A

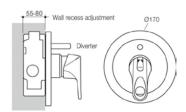
#### **OPUS MIXERS**



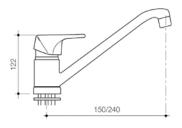
Bath/shower mixer 87143C



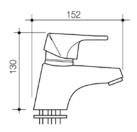
Bidette mixer 87141C



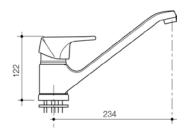
Bath/shower mixer w/diverter 87142C



Sink mixer (150mm) 87160C4A

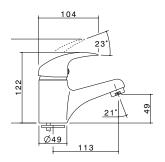


Basin mixer 87144C5A



Sink mixer (240mm) 87148C4A

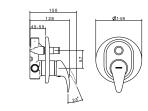
#### **ACQUA MIXERS**



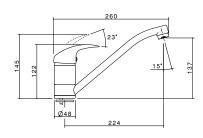
Basin mixer 90987C5A



Bath/shower mixer 90988C

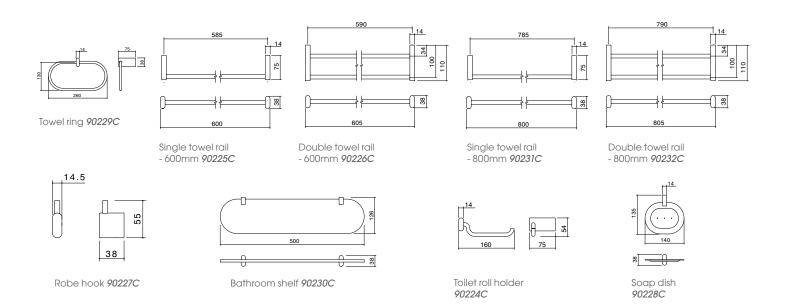


Bath/shower mixer w/diverter 90958C

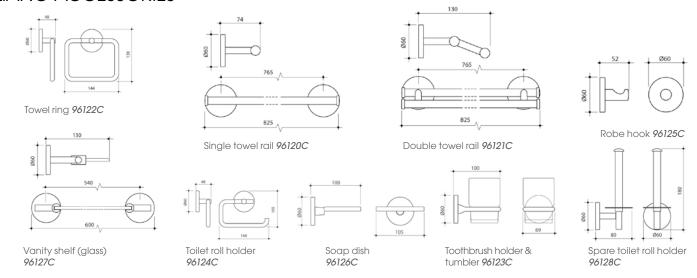


Sink mixer 90986C4A

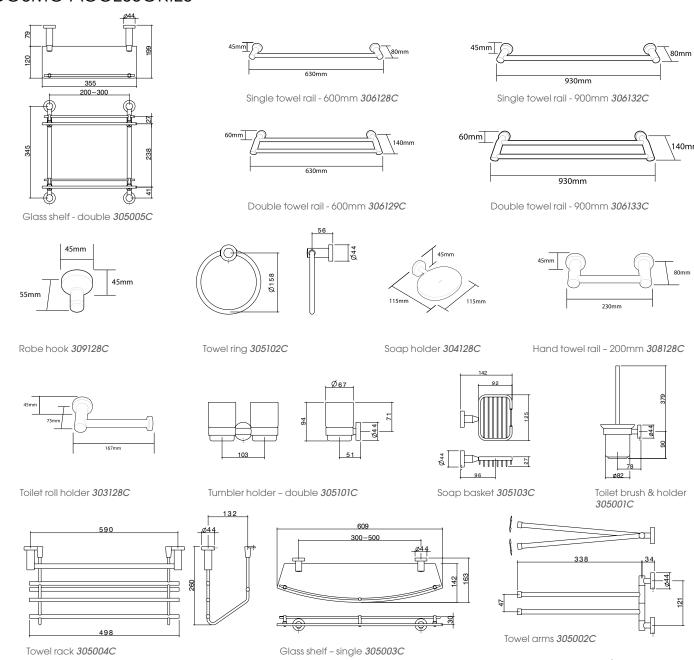
#### TRACK ACCESSORIES



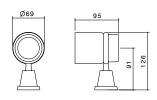
#### LIANO ACCESSORIES



### COSMO ACCESSORIES



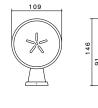
#### MIDAS ACCESSORIES



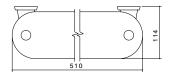
Toothbrush holder 94237C

Double robe hook

94231C

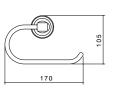


Soap dish 94232C

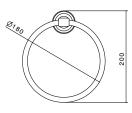


Glass shelf 94236C

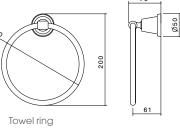


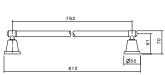


Toilet roll holder 94230C



94235C





70

Single towel rail *94233C* 

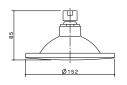


Double towel rail

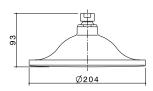


94234C

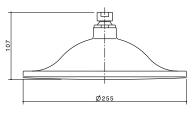
#### **RAIN SHOWERS**



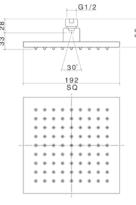
Indus rain shower 150mm *91050C3A* 



Indus rain shower 200mm 91051C2A

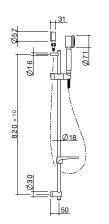


Indus rain shower 250mm *91052C2A* 

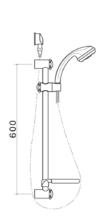


Track rain shower 90214C3A

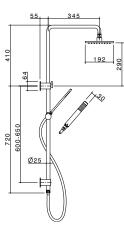
#### **RAIL SHOWERS**



Liano shower on rail 91014C3A

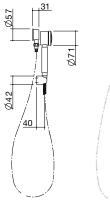


Mystic shower on rail 91013C3A

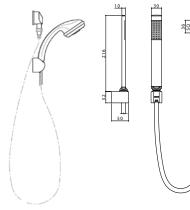


Track rail shower with overhead 90212C3A

#### HAND SHOWERS



Liano hand shower 91012C3A



Mystic hand shower 91011C3A

Track hand shower 90213C3A

#### **ADJUSTABLE WALL SHOWERS**

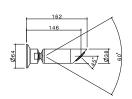
Lusso adjustable wall shower 98400C3A

Micara/Starlite adjustable wall shower 91031C3A

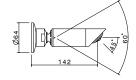
#### FIXED WALL SHOWERS



Mystic fixed wall shower 91010C3A



Leda fixed wall shower 97323C3A

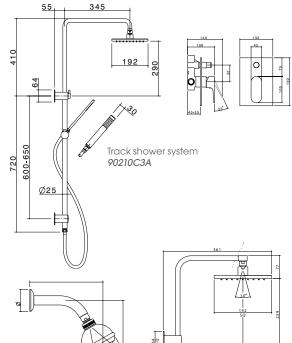


Liano fixed wall shower 97017C3A

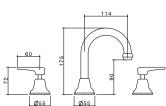
#### SHOWER SYSTEMS

Lumiere fixed wall shower

90125C3A



#### **CARE TAPS & MIXERS**



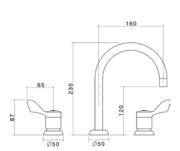
96700C5A



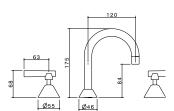
Opus basin mixer



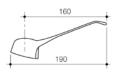
87144C5A



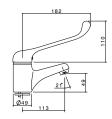
G series concealed lever hob sink set 160mm outlet, 65mm levers G71420CA



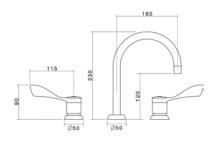
Lusso lever basin set 980408C5A



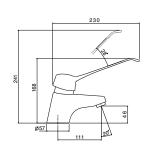
Opus care lever handle 90921C



Acqua basin mixer 90987C5A



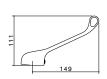
G series concealed lever hob sink set 160mm outlet, 115mm levers 671430CA



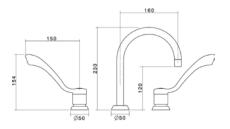
Track fixed shower outlet

90211C3A

Nordic care basin mixer 90965C5A



Acqua care lever handle 90997C



G series concealed lever hob sink set 160mm outlet, 150mm levers G71440CA

### caroma design for life

Caroma Industries Limited Phone 13 14 16 www.caroma.com.au

© Copyright 2010. Caroma Industries Ltd. ABN 35 000 189 499. All rights reserved. Material and design specifications subject to change without notice. Product colour reproduction is as near to actual product colour as production methods allow. Warning: Products in this brochure are the subject of registered designs and patents. ® is a registered trademark of Caroma Industries. This brochure relates to Australian products only and some product, design or specifications may differ in other countries.