



## **Our Clients**

With almost 5000 lifts in our maintenance system, the following list is only a brief sample of our clients.

Sydney Opera House Australian War Memorial Eureka Towers, Vic The tallest building in Melbourne Scenic World, Katoomba, NSW Meriton Apartments City of Sydney David Jones Limited McDonald's Restaurants Westfield Shopping Centre. **QV** Building Sydney Rod Laver Arena **QVB** Precinct Melbourne Carlton Football Club The City of Newcastle Blue Mountains City Council Multiplex Property Services University of Technology, Sydney Victoria University - School of Law The Australian National University University of Sydney University Square Campus, Vic University of Queensland Australian Catholic University Richmond Football Club Commonwealth Bank Conder Apartments, Docklands Aqua Apartments Royal Brisbane Hospital Circle on Cavill - Surfers Paradise The Waterfront, Homebush, NSW Roxy Theatre, Parramatta, NSW **AMP** 

Lindsay Gardens Retirement Village, Qld Stradbroke Island Beach Hotel, Qld St Patrick's Estate, Manly, NSW One World Sport, Parramatta William Clark College Westpac Headquarters Pymble Ladies College The Lakes Golf Club Mount Panarama, Bathurst York Cove Apartments, Georgetown Former Pentridge Prison Yarra's Edge, VIC (24 lifts) Oceanic Retreat, WA Victoria Point Docklands Meribel Chalet Apartments - Bourke St, Mt Buller Hyde Apartments, Sydney

# "Easy Living Home Elevators celebrates 12 years and still going strong"





Easy Living Home Elevators is Australian owned and operated. Our company has been in operation since 1998, and during this time has grown steadily. Today in our 12th year we have over 100 employees and growing!

Easy Living Home Elevators has achieved an outstanding reputation with almost 5000 lifts in our maintenance system around Australia, mostly in private residential homes.

Our success over the past 12 years has been based on our reputation and commitment to provide an exceptional level of service, pride in the finished product and most importantly, the quality of the relationship established and maintained throughout our clients association within all areas of the company. In fact, most of our clients are repeat customers or are recommended through word of mouth, which is a testament to the level of quality we place on every project we undertake.

Easy Living Home Elevators draws on the knowledge and expertise of our team of experienced technical sales consultants, project managers. installers. service and maintenance administrators, assisting you in every phase of your lift order and installation process. Ensuring you receive the highest level of service, from product specification, design information and site-specific lift drawings, through to manufacture, delivery and installation.

We also pride ourselves in treating our clients as people, rather than numbers. Like you, we enjoy the satisfaction of things running smoothly and to plan within your project. Today we are recognised as one of the most progressive and innovative design lift companies in Australia

Easy Living Home Elevators has the flexibility to meet all your structural, design and budgetary requirements. We are proud to offer our extensive DomusLift range to suit your application and style, involving quality materials and prestigious lift designs to meet your every need and function.

The Easy Living Home Elevators philosophy is simple:

"The things that matter to you are the things that matter to us!"





Quality is what makes our "DomusLift" different from any other lift. Designed, engineered and manufactured in Italy, the world leading "DomusLift" is a promise of quality, reliability and safety, delivering the latest in innovative technology "built to last"!

"It's design integrated and the most bought home elevator in Australia" Easy Living Home Elevators are committed to offer stylish and comfortable DomusLifts, "Manufactured Italy" with attention to detail that reflects the passion and expertise of all the people working within the company to deliver a promise of quality, reliability and the latest in innovative technology.

"In fact, most of our clients are repeat customers or are recommended through word of mouth, which is a testament to the high level of quality placed on every DomusLift manufactured,



installed and maintained"

We at Easy Living Home Elevators pride ourselves on providing the best quality and the best value. Mr Robert Pizzie, Managing Director adds, "In the lift industry right now, there's a clear distinction between a product that's great value and one that's just plain cheap. Great value wins every time".

# An impressive 20,000 DomusLifts sold Worldwide



The DomusLift is sold in over 40 countries throughout the world. The most amazing statistic is that there is an impressive 20,000 DomusLifts sold throughout the world - and growing!

**Easy Living Home Elevators** are committed to quality, reliability and safety. 20,000 DomusLift owners worldwide can't be wrong!

They have recognised the longterm value of using our DomusLift. Providing peace of mind now and into the future.

# Whisper Quiet Lifts for Easy Living




# Shhh...

The DomusLift range provides safe, ultra smooth and whisper quiet drive systems. We invite you to come and visit our showrooms with operational lifts on display, and put us on to the test.

#### The Challenge Still Continues

Back in 2006 we challenged ANY of our competitors to having a drive system that's as smooth and whisper quiet as ours. This challenge is still continuing 5 years on!



## World Class Project

The DomusLift was the ultimate lift of choice for the magnificent St Patrick's Estate development, Montpelier Place in Manly.

Easy Living Home Elevators worked together with some of the finest architectural talent in the country, where attention to detail was paramount with luxurious

finishes to the highest standards, combined with a reliable Italian drive system featuring the latest technological advances and performance.

## The DomusLift difference



# Available in over 54 standard models

Every DomusLift is custom designed to fit in any location of the home, both indoors and outdoors with minimum architectural impact and builder's works. Available in over 54 design variations...yes over 54 and that's not a misprint!

Including the option of a specially designed structural self supporting alluminium/steel and glass tower which can be installed internally and externally to the home and designed to fit into small spaces as well as save money in shaft construction.

The DomusLift has the flexibility to satisfy the most demanding specifications to cater to specific individual needs.

#### **Design Integrated**

The DomusLift is a completely integrated design, it is not a collection of separate components bundled together under the disguise of the "worlds best" components. Our DomusLift system is designed as one homogenous, integrated lift using specialized lift components.

#### No Crane Required

All our DomusLifts can be assembled through landing entrance doors which means we don't need to crane the lift in from the top of the shaft. No hold ups waiting for the lift to arrive, no street blockages and no crane hire costs which can run into thousands of dollars.

### Class A Energy Efficiency

The DomusLift has been designed with optimum energy conservation features. Single phase low power consumption, reduced-start hydraulic system, 100% biodegradable green

oil and auto-off
LED lighting
in the lift
car ensures
your lift has
extremely low running
costs.

#### **Space Saving**

Our DomusLift is extremely space saving. A low 130mm pit depth, 2450mm headroom requirement and minimal footprint dimensions mean:

- > NO wasted space.
- > NO deep excavation.
- > NO ugly shaft protruding through the roof.

Even our tiny single phase self contained control cabinets reduce the lift area requirements. No separate machine room is required, optimising building space. Making the DomusLift very easy to accommodate into your new or existing project.

### Reliability and safety

With few moving parts to wear out and an integrated emergency battery lowering system, automatic return to lowest floor feature and a full height light ray car safety entrance protection included as standard, you have the confidence of an extremely reliable and safe drive system.

#### **Economical Maintenance**

With almost 5000 lifts in our maintenance system, we have the knowledge and expertise to offer you a tailored maintenance solution that provides you with the most economical price whilst ensuring continuous reliability.

#### Peace of Mind

Easy Living Home Elevators only install the best quality lifts. We are so confident on the quality

of our products, we are actually the first lift company in Australia to offer 3 year warranties on residential lifts.



3 Years Warranty Now that's impressive!

#### No Hidden Extra's

We at Easy Living Home Elevators pride ourselves on offering you a package with no "hidden" extras. What our competitors consider as options, we provide you as standard.

## Made in Italy





The DomusLift is proudly designed, developed and manufactured in Italy. Safety is the most important aspect of our DomusLift and by manufacturing it in Italy, to the highest quality and safety standards; we know that we are providing you a superior lift product, built to last!

Unfortunately in recent years we have experienced growing concerns with the quality of imported products from some parts of the world. We have now reached a point unfortunately where with the growing popularity of lifts within the residential market, lifts are being rushed onto the market without regard for performance testing or regulations leading to very poor standards in quality control and safety.

A major fundamental problem is that these new manufacturing lift companies concentrate on superficial appearance and don't believe in producing a high quality lift product for long term performance.

Their main goal is to make the lifts look beautifully finished with an emphasis placed on a high quality look using finishes consisting of granite, glass or stainless steel. Yet the workmanship beneath is inferior, where after installation the lift corrodes or falls apart after a certain length of time or use and needs to be replaced, costing you more time and money.

The significance of a product made in Italy means that you can expect a quality product that 'won't fall apart'. Cheap and low quality imported lift products from cheap labour countries often can't compete with high quality and safe lift systems manufactured in Italy.

Easy Living Home Elevators are committed to quality, reliability and safety. 20,000 DomusLift owners worldwide can't be wrong! They have recognised the long-term value of using our DomusLift. Providing peace of mind now and into the future.







# Green Solutions designed with the

The DomusLift range has been designed with optimum energy conservation features, ensuring extremely low running costs.

- > 20amp single phase low power consumption, with the only energy required to push the lift car up, thus only using the same power as a small electrical appliance!
- > Reduced power start hydraulic system
- > Auto-off lighting system in the lift car, which is a car light timer to automatically switch the car light off after use to save power consumption.
- > Select LED downlights from our standard range of lighting, which last up to 50 times longer than halogen lighting and consume about 20% of the energy.

- > Ability to park at last point of destination to avoid unnecessary travels and waiting times.
- > 100% biodegradable EcoOil: This biodegradable hydraulic fluid saves energy, lowers greenhouse emissions and assures maintenance reliability, easily replacing the traditional hydraulic fluid.

EcoOil fluid based on synthetic saturated esters, is zinc free and derived from renewable raw materials, with additives especially selected in order to obtain a

non-toxic biodegradable product. Featuring higher performance than traditional fluids or other commercial biodegradable fluids, EcoOil lasts 3-4 times longer than traditional mineral oils.

Unlike conventional hydraulic lifts, the DomusLift is cleaner and easier to maintain without compromising on quality or features.

# DomusLift Awarded: Class A Energy Efficiency



Recently the Domus range of lifts was awarded an exciting "Class A energy efficiency" under the European Union energy label, bringing innovation into the home while helping to reduce the households' environmental impact.

The DomusLift was tested at a standard rated load of 300kg and a nominal demand per year of 365 days of operation the rated value is 277,08 kWh.



## Safety

# Advanced lift safety for peace of mind

The DomusLift range has been developed with the paramount objective of providing users with the highest possible level of safety ensuring peace of mind.

Our standard safety features others consider optional extras, is what makes the DomusLift different from any other lift.

- Integrated automatic emergency lowering battery system to allow the car to lower to the lowest floor and unlock the door in the event of mains power failure.
- > Automatic return to lowest floor feature - In the event of an electrical power failure, the lift will return to the lowest floor, with all safety features in place.
- > Emergency lighting If an electrical power failure occurs the emergency light turns on and the control or call button corresponding to the lowest level lights up.


- > Full height light ray car safety entrance protection is included as standard, to the car door openings, for total passenger protection through the lift doorway.
- > Over speed sensing safety gear.
- > Few moving parts to wear out, with very few moving parts you have the confidence of an extremely reliable and safe drive system.
- > Electrical locks that make it impossible for the lift to travel away from the landing when the landing door is not closed.
- Mechanical locks that make it impossible for the landing door to open when the lift is not at floor level.
- > Key Switch/Lock in the Car and landing Operating Panels. To lock and unlock the lift. Access to the DomusLift is controlled by key switch, which enables the Operating Panel to be turned ON or OFF, this limits use to authorised persons only.



- > A telephone is provided inside the lift in the event of an emergency, others can be contacted for help and the Easy Living Home Elevators 24 hour emergency service is programmed into the phone.
- > Emergency Alarm Button, located in the operating panel, it is provided to alert surrounding persons in the event of an emergency. When the emergency bell is pressed a ring will sound to alert others that attention or help is required.

The DomusLift range is designed to comply with the requirements of the BCA & is designed to the latest Australian regulatory safety standards AS1735.18/15





# Why Easy Living Home Elevators?

- 1] Easy Living Home Elevators specialise in lifts for private homes.
- 2] Mr. Robert Pizzie, Managing Director of Easy Living Home Elevators has almost 30 years industry experience. He has selected the best products available on the market and has done so using his technical experience and industry/lift code knowledge.... not just looking at the cost of the equipment.
- 3] A lift in a home is a purchase with an impact of over 20 years. Unlike a car, if you purchase a product you are not satisfied with; you can not trade it in and move on. We have just completed the most extensive survey of all our service customers and the comments have backed up our confidence in our after sales service. We believe we are the best....and our customers do too.
- 4] Our supplier IGV is in the top 500 companies in Europe. You don't get there without doing something right.

- 5] We are just around the corner.
  Prospective purchasers will
  appreciate the "local" presence
  and quick response if the
  unlikely need for breakdown
  assistance arises. For complete
  peace of mind
- 6] Our installers, maintenance and safety technicians are all employed and trained by Easy Living Home Elevators. What this means for you is that we have experienced, capable technicians who share our company vision for excellence in lift maintenance and customer safety.
- the residential lift 7] As market leader Australia wide, Easy Living Home Elevators combines innovative technology, energy conservation features, design breakthroughs and a comprehensive product range to meet the toughest Australian and International Quality standards of ISO 9001. Easy Living Home Elevators are proud to be the only specialist Home Elevator Company to hold the ISO 9001 Quality System Certification.



We have internationally recognized processes in place to ensure you receive the lift you want.....on time!

- 8] We are very price competitive:
- Easy Living Home Elevators take pride in producing very high quality products, meeting all our lead times and delivery dates - at extremely competitive prices.
- ii. Easy Living Home Elevators only deal direct with our manufacturers, thus able to pass on our large savings to you.
- 9] We invite you to meet with our project team before you decide.....after all; they are the ones that you will deal with for the majority of the time.

We invite you to come and visit our state of the art showrooms and discover our quality and service at an affordable price.



## It's all about the service

With every DomusLift purchase comes a philospophy of engineering excellence, quality and advanced technology. Easy Living Home Elevators delivers the technical expertise, special diagnostic equipment and genuine parts required to keep your DomusLift in optimum condition.

There is also an advantage knowing your DomusLift is maintained by qualified maintenance and safety technicians, all employed and trained by Easy Living Home Elevators. What this means to you is that we have experienced, capable technicians who share our company vision for excellence in lift maintenance and customer safety.

#### Australia Wide Service

Easy Living Home Elevators have a network of technicians located across Australia to ensure fast guaranteed response rates arrival time to emergency calls in the residential lift market.

#### 24/7 Call Centre Assistance

At Easy Living Home Elevators you not only get a home elevator, but a serious commitment from us, every lift installed has access to our 24 hour call centre.

### Fast response rates

By using the latest technology and network of technicians located throughout Australia, Easy Living Home Elevators is able to offer the fastest guaranteed response rate to emergency calls in the residential elevator market. This service offered by Easy Living Home Elevators is second to none, providing peace of mind.

The NavMan is a natural addition to our already high level of customer service. The capability of tracking every vehicle no matter where it is means that Easy Living Home Elevators is always able to dispatch the nearest technician, providing a more coordinated and efficient response service that keeps everything running smoothly.




As soon as a customer call comes in, our service centre can instantly match the nearest and most appropriate technician to the job, and provide an estimated arrival time, providing immediate peace of mind for our customers.

# Genuine parts for peace of mind.

Easy Living Home Elevators takes pride in providing high quality genuine parts to meet the highest quality expected by our customers, which have been designed specifically for your DomusLift to ensure a perfect fit and superior performance.

All genuine parts are engineered and tested to ensure safety, reliability, durability and performance. They not only meet Australian Design Standards but also in many cases exceed them.





# DOMUSLIFT®

#### RESIDENTIAL PART 18

Carrying Capacity 300kg
Speed 0.25m/sec
Maximum Travel 12m
Max No. of Stops 5 to 6
Minimum Pit Depth 130mm
Minimum Head Room 2450mm

Motor Cabinet 600W x 280D x 1000H mm

Clear Door Opening 750/950 x 2000

Control Automatic buttons with key isolation Power 20amp Single phase dedicated supply

Clear width between shaft walls.



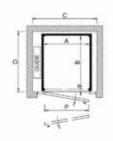
# **Enclosed Shaft\***

Standard Models

2450 mm

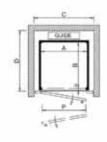
130 mm

DL - 1C



	Single	Single Entry (Guide on side wall)								
	111 111 15th 15th 111 111					111	£##			
	1C/1	1C/2	1C/3	1C/4	1C/5	1C/6	1C/7			
A	800	800	800	1000	1000	1000	800	Car		
В	800	1000	1300	1300	1000	800	1200			
C	1200	1200	1200	1400	1400	1400	1200	Shaft		
D	950	1150	1450	1450	1150	950	1350			
P	750	750	750	950	950	950	750	Door		

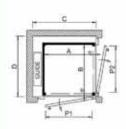
DL - 1L



176		(ACC) 10 A A	100	4.60
Single	Entire	(Guida on	hack	TALES IN
Sindle	CHUIT	(Guide on	Dack	wall)

	111	音音音	***	111	***	†††	
	1L/1	1L/2	1L/3	1L/4	1L/5	1L/6	
Α	800	1000	1300	1300	1000	800	Car
В	800	800	800	1000	1000	1000	
C	1100	1300	1600	1600	1300	1100	Shaft
D	1110	1110	1110	1310	1310	1310	
P	750	950	950	950	950	750	Door

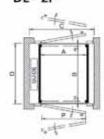
DL - 2A



Adjacent Car Configuration

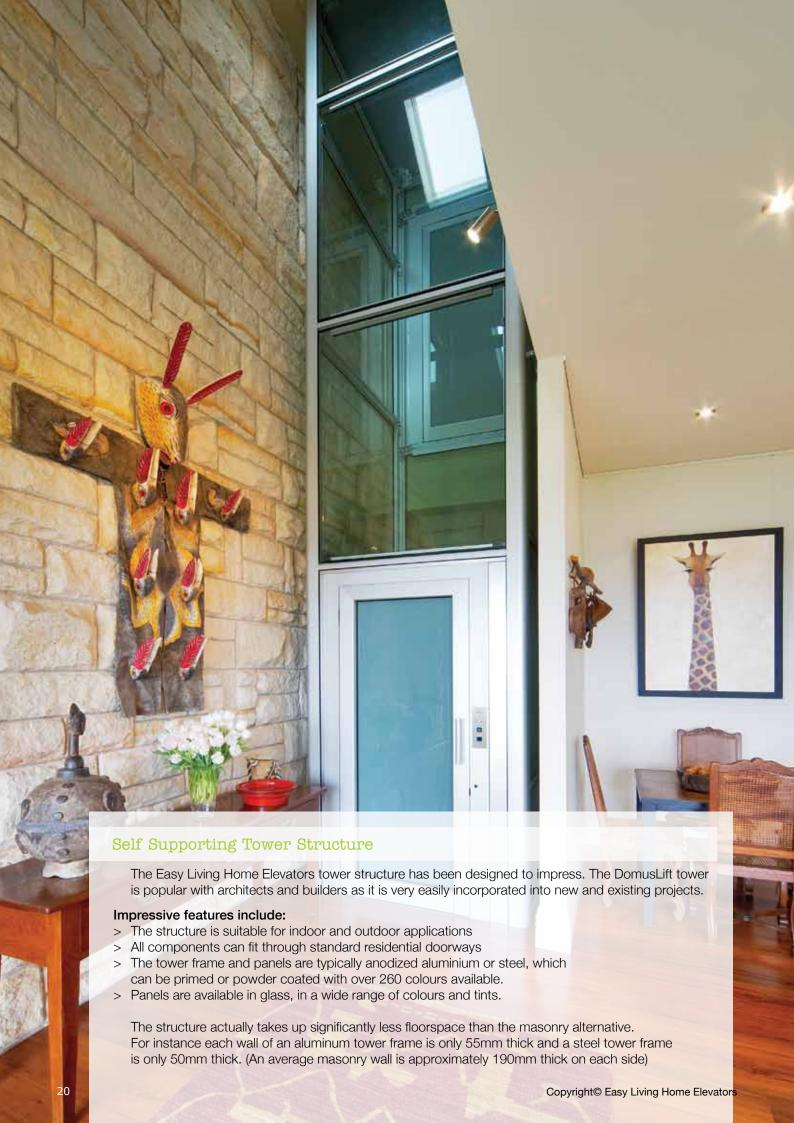
	111	111	†††	\$5.ttt	***	***	
	2A/1	2A/2	2A/3	2A/4	2A/5	2A/6	
Α	800	800	800	1000	1000	1000	Car
В	800	1000	1300	1300	1000	800	
C	1110	1110	1110	1310	1310	1310	Shaft
D	1000	1200	1500	1500	1200	1000	
P1	750	750	750	950	950	950	Door
P2	750	950	950	950	950	750	Door
	7.30			500	550		

DL - 2P



Through Car Configuration

	111	***	\$£##	4944	***	***	各种	
	2P/1	2P/2	2P/3	2P/4	2P/5	2P/6	2P/7	
A	800	800	800	1000	1000	1000	800	Car
В	800	1000	1300	1300	1000	800	1200	
C	1200	1200	1200	1400	1400	1400	1200	Shaft
D	920	1120	1420	1420	1120	920	1320	
P	750	750	750	950	950	950	750	Door



# DOMUSLIFT® in tower

#### RESIDENTIAL PART 18

Carrying Capacity 300kg
Speed 0.25m/sec
Maximum Travel 12m
Max No. of Stops 5 to 6
Minimum Pit Depth 130mm
Minimum Head Room 2500mm

Motor Cabinet 600W x 280D x 1000H mm

CD

P2

Clear Door Opening 750/950 x 2000

Control Automatic buttons with key isolation

Power 20amp Single phase dedicated supply

"Customised sizes are available to meet your requirements."



# Glass Shaft Structure\*\*

#### Standard Models

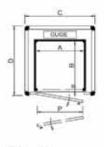
DL - 1C



Single Entry	(Guide on	side wall)
--------------	-----------	------------

***	***	\$5,111	松村	***	111	£111	
1C/1	1C/2	1C/3	1C/4	1C/5	1C/6	1C/7	
800	800	800	1000	1000	1000	800	Car
800	1000	1300	1300	1000	800	1200	
1345	1345	1345	1545	1545	1545	1345	Shaft
1070	1270	1570	1570	1270	1070	1470	
750	750	750	950	950	950	750	Door

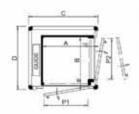
DL - 1L



Single Entry (Guide on back wall)

	***	†††	†††	† †††	###	111	
	1L/1	1L/2	1L/3	1L/4	1L/5	1L/6	
Α	800	1000	1300	1300	1000	800	Car
В	800	800	800	1000	1000	1000	
C	1290	1490	1700	1700	1490	1290	Shaft
D	1225	1225	1225	1425	1425	1425	
P	750	950	950	950	950	750	Door

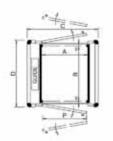
DL - 2A



Adjacent Car Configuration

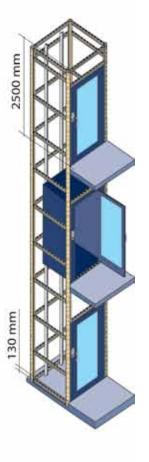
會會會	111	111	4944	**	***	
2A/1	2A/2	2A/3	2A/4	2A/5	2A/6	
800	800	800	1000	1000	1000	Car
800	1000	1300	1300	1000	800	
1290	1290	1290	1490	1490	1490	Shaft
1165	1365	1665	1665	1365	1165	
750	750	750	950	950	950	Door
685	750	950	950	750	685	Door

DL - 2P



Through Car Configuration

	111111111111		and the same of the same of						
	††† 2P/1	††† 2P/2	作点 <sup>##</sup> 2P/3	快性 2P/4	††† 2P/5	††† 2P/6	申述 <sup>†††</sup> 2P/7		
Α	800	800	800	1000	1000	1000	800	Car	
В	800	1000	1300	1300	1000	800	1200		
C	1345	1345	1345	1540	1545	1545	1345	Shaft	
D.	1040	1240	1540	1540	1240	1040	1440		
P	750	750	750	950	950	950	750	Door	





The economical hydraulically operated 1100x1400 DomusXL Lift with swing landing doors is our most popular model in both private residential and commercial (limited mobility) applications. Complying with the BCA and both AS1735.18 & AS1735.15 with a lifting capacity to take 4 adults or a wheelchair occupant and a carer.

The DomusXL Lift is so flexible in design that it can be installed within a masonry or self supporting steel/aluminium tower which can be installed indoors or outdoors. With a low pit and headroom requirement the DomusXL Lift is very easily incorporated into any new or existing project.

The DomusXL Lift also comes with many optional extras, providing flexibility and the widest choice of finishes on the market to satisfy the most demanding specifications.

# DOMUSLIFT® XL

	RESIDENTIAL PART 18	COMMERCIAL PART 15
Car Size	1100 x 1400mm	1100 x 1400
Carrying Capacity	400kg	400kg (standard model)
Max Carrying Cap	600kg	600kg (special model)
Speed	0.30m/sec	0.15/sec
Maximum Travel	12m	4m
Minimum Pit Depth	130mm	130mm
Minimum Head Room	2500mm	2500mm
Motor Cabinet	720W x 360D x 1500H mm	720W x 360D x 1500H mm
Control	Automatic buttons	Constant pressure brail
	with key isolation	buttons with key isolation
Power	25amp single phase dedicated supply for 400kg models	25amp single phase dedicated supply for 400kg models

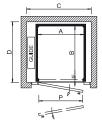


The economical DomusXL is available for both residential and commercial (limited mobility) applications, complying with the BCA and both AS1735.18 & AS1735.15

# **Enclosed Shaft**

Standard Models

#### DL-1C/XL

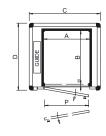


	1C/XL	
Α	1100	Car
В	1400	
C	1500	Shaft
D	1550	
P	900	Door
Kα	400	Load

# Glass Shaft Structure\*

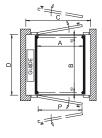
Standard Models

#### DL-1C/XL



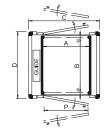
	1C/XL	
Α	1100	Car
В	1400	
C	1630	Shaft
D	1660	
Р	900	Door
Kg	400	Load

#### DL-2P/XL



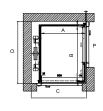
	2P/XL	
Α	1100	Car
В	1400	
C	1500	Shaft
D	1520	
Р	900	Door
Kg	400	Load

#### DL-2P/XL



	2P/XL	
Α	1100	Car
В	1400	
C	1630	Shaft
D	1640	
Р	900	Door
Kg	400	Load

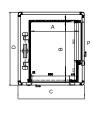
#### DL-2A/XL



Α	1100	Car
В	1400	
C	1410/1480 Shaft	
D	1580	
Р	900	Door
Kg	400	Load

2Δ/ΧΙ

### DL-2A/XL



	2A/XL	
Α	1100	Car
В	1400	
C	1590	Shaft
D	1750	
Р	900	Door
Kg	400	Load

<sup>\*</sup> The aluminium shaft solution must undergo Easy Living Home Elevators Technical Office's approval.

Note: These are indicative drawings only, please speak to our technical sales consultants for more information on the various configurations available.



## Frameless glass doors

Easy Living Home Elevators raises the bar again introducing the ultra modern, sleek, clean line look, frameless glass swing door system which turns the elevator into a remarkable designer showpiece.

Whisper quiet and smooth in operation with a focus on strength and style, the "V1 Glass Doors" features the same European design and precision engineering you have come to expect from Easy Living Home Elevators, featuring only the best materials to the highest standards.

The "V1 glass doors", appeals to designers and architects who value high quality lift solutions, with a focus on design to fully exploit the visual effect of glass and do justice to the elegance and transparency of the modern home.



## DomusLift Bisazza Glass Mosaics

A new luxury line in collaboration with Bisazza mosaics, the Italian leading manufacturer of glass mosaics

Offering a brand new décor concept enhancing the DomusLift design by featuring the unusual application of glass mosaics, delivering an amazing aesthetical experience.

This ultra modern, sleek, clean line look involved within the mosaic finish is designed to create an impressive feature within the home and will make a dramatic statement and a stunning work of art inside the DomusLift.

# DomusLift Classic Luxury Range

The new DomusLift Classic Luxury range was developed for those who love the warm and inviting wood grain atmosphere within the home décor.

This line was developed and designed to reproduce the effect of a classic and natural wood grain finish. The result is a stunning and amazing natural look.





# DomusLift Light Touch Range

Recent development within the DomusLift range involves a brand new design concept in order to provide unconventional luxury.

The new stylish DomusLift light touch involves a refined attention to detail from the innovative colour light scheme with polychromatic neon lighting, through to the high tech designed digital touch screen control panel framed by a metallic

white plaque, which can also play MP3 files or be connected to the home automation system (Upon request.)





# The future of living

Easy Living Home Elevators has grown to be the Number ONE residential lift company in Australia. With a growing demand for lifts into both residential and commercial applications, and a continuous focus on quality and service, Easy Living Home Elevators are dedicated to providing the latest and innovative lift products to the Australian market, while maintaining the traditions that has made the company what it is today

"The number ONE litt company Australia wide"

# Try before you buy

By appointment, you can inspect our lifts on display and in operation within our showrooms in Brisbane, Sydney, Melbourne, Adelaide and Perth which have been set up solely as a way of demonstrating our high quality, quiet and beautifully finished lift systems to you. Fully qualified lift consultants are also available to discuss our range and your needs in greater detail.

of course you are welcome!





NSW 64 Penshurst St Willoughby NSW 2068 T. 02. 8116 1500 F. 02. 8116 1511 VIC - SA - TAS 7 Hoddle St Collingwood VIC 3066 T. 03. 9094 8600 F. 03. 9094 8611 DISCLAIMER: All illustrations, photography and specifications contained in this brochure are based on the latest product information available at the time of publication. EasyLiving Home Elevators Pty Limited reserves the right to make changes at any time, without notice in colours, materials, equipment, specifications, models andwarranty. The colours stated in this document are a close match and are for reference only. Colour variations will occur depending on calibration of computer screens and reproduction variations in the printing process. Absolute colour confirmation is only available with a physical sample.

Registered Trademarks include: "designed to impress", "installed to impress", "a lift is for life"

QLD 17 Campbell St Bowen Hills QLD 4006 T. 07. 3851 7500 F. 07. 3851 7511 WA 23 Plaistowe Mews West Perth WA 6005 T. 08. 9322 4688 F. 08. 9322 4655

sales@easy-living.com.au www.easy-living.com.au